Experimental study on the microreactor-assisted synthesis of phosphinic chlorides with different steric hindrance

Aleksandra Jasiak,*[a] Krzysztof Owsianik,[a] Bartłomiej Gostyński,[a] Grażyna Mielniczak,[a] Christian V. Stevens^[c] and Józef Drabowicz*[a],[b]

[a] B. Sc., A, Jasiak, dr. K. Owsianik, dr. B. Gostyński, dr. G. Mielniczak and prof. J. Drabowicz Department of Organic Chemistry Centre of Molecular and Macromolecular Studies, Polish Academy of Sciences Sienkiewicza 112, 90-363 Łódź, Poland

E-mail: ajasiak@cbmm.lodz.pl

Homepage: www.cbmm.lodz.pl [b] Prof. J. Drabowicz

Institute of Chemistry Jan Długosz University in Częstochowa Armii Krajowej 13/15, Częstochowa 42-201, Poland

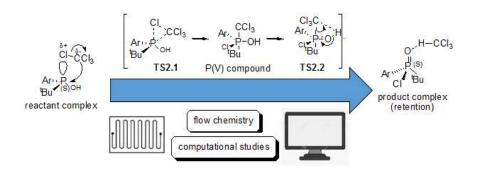
E-mail: <u>draj@cbmm.lodz.pl</u>
[c] Prof. C. V. Stevens

Department of Green Chemistry and Technology, Faculty of Bioscience Engineering, Ghent University,

Campus Coupure, Coupure Links 653, 9000 Gent, Belgium

E-mail: Chris.Stevens@UGent.be

Abstract: An efficient and catalyst-free method for the preparation of optically active and racemic monosubstituted t-butyl phosphinic chlorides 'BuRP(O)Cl under flow conditions was reported. A variety of mono t-butyl substituted phosphinic chlorides were obtained using this protocol starting from the corresponding phosphine oxide and one equivalent of carbon tetrachloride (CAUTION: hepatotoxic) with reasonable residence times (25-125 min.) and excellent conversions (up to 99%). The asymmetric reaction conducted in a glass microreactor chip with an internal volume of 250 µL leads to the corresponding chloride with 96% enantiomeric excess. It is significant that the protocol works effectively when the phosphine oxide has one bulky group such as t-butyl, which prevent the formation of undesired products. The steric hindrance is proven to be important for the stabilization of the P-CI products. The key results were compared with the results obtained in batch conditions and it can be concluded that the flow method provides a sustainable, efficient alternative to the existing methods for the preparation of phosphinic chlorides. The isolation of the reaction products is straightforward because of the lack of any additives and the high purity of the obtained products. The results of the asymmetric reaction and the computational studies suggest that the reaction occurs through a mechanism involving a pentacoordinated phosphorus TS, with the apical positions occupied by the incoming CCl₃- nucleophile and the *t*-butyl group.



Introduction

Compounds of the general formula RR'P(O)Cl (1) are among the most useful intermediates in organophosphorus chemistry, especially in the synthesis of attractive precursors of phosphines such as tertiary phosphine oxides (TPOs) [1-2], and organophosphorus acid derivatives. [3-4] Such important chemical entities are widely utilized in organic synthesis [5-8] as ligands for metal-catalysis, organocatalysts [9-10], advanced functional materials [11], and are useful chiral auxiliaries for asymmetric synthesis [12] as well as exhibiting diverse biological activities [13-18]. Sterically congested derivatives constitute a separate class and are of particular interest: 1) in catalysis because of their enhanced ability

to induce enantioselectivity in various reactions, 2) as inhibitors of side reactions, 3) as effective stabilizing factor of reactive compounds, 4) as strong factors affecting the regioselectivity of the reactions. Our attention was focused on the synthesis of reactive pentavalent tetracoordinated organophosphorus chlorides 'BuRP(O)Cl from easy accessible secondary phosphine oxides (SPOs). It is known that SPOs, phosphonates and phosphinates are rearranged to their corresponding acid chlorides by treatment with different chlorinating agents (CCl₄ [19-20], CCl₄/base [21], CHCl₃/base [22], CuCl₂ [23], PhICl₂ [24], Cl₂ [25], oxalyl chloride [26], chloramines [27], TCICA [28], NCS [29]. Among the previously mentioned compounds, CCl₄ appears to be the most convenient and available reagent (CAUTION: hepatotoxic!), F. R. Atherton and A. R. Todd first discovered it in 1945 and its reaction is one of the most characteristic reactions of diesters of H-phosphonic acid [30]. This reaction takes place in the presence of a base and is a route for the oxidation of dialkyl H-phosphonates to the highly reactive dialkyl chlorophosphates [31]. However, the synthesis of sterically congested variations, such as those containing a tert-butyl functionality, are rather limited by long reaction times, high temperatures, the use of supporting additives and therefore still remains a significant challenge [32]. This prompted us to evaluate the reaction of phosphine oxides with CCl₄ in the absence of base, using continuous flow in order to develop a practical and efficient relevant procedure. Microreactor technology is also very well suited to deal with hazardous chemicals such as carbon tetrachloride in order to reduce risks (Add reference: M. Movsisyan, E.I.P. Delbeke, J.K.E.T. Berton, C. Battilocchio, S.V. Ley, C.V. Stevens, Chem. Soc. Rev., 45, 4892 – 4928 (2016).).

Preliminar research in batch has revealed that conversion of *tert*-butylphenylphosphine oxide only occurs at room temperature in carbon tetrachloride after a long time and with a low yield [19]. Inspired by this, we carried out a series of continuous flow experiments, including asymmetric ones, between carbon tetrachloride and various secondary phosphine oxides containing a *tert*-butyl substituent and testing different reaction conditions. The halogenation reactions were performed efficiently in miniaturized microfluidic devices, in order to exclude the use of any additives. Moreover, the lower consumption of chemicals and solvents in such devices results in both ecological and economic benefits [33]. Herein, we present a novel approach to explore this enabling technology, which offers a new route to produce phosphinyl chlorides which is hardly reachable with conventional batch procedures.

Unlike the A-T reaction with CCl₄ in the presence of an amine, the mechanism without base is studied very seldomly. As far as we know, two fundamentally different suggested literature mechanisms for different phosphine oxides and chalcogenides were considered. They show that tetrachloromethane can lead to the generation of a chloronium ion to act as electrophile (Scheme 1, path a) [19, 34] or to a chloride anion to act as nucleophile (path b) [20]. Ab initio calculations, using even moderate levels of theory, could shed some light on energetics and possible mechanistic routes of this chlorination reaction.

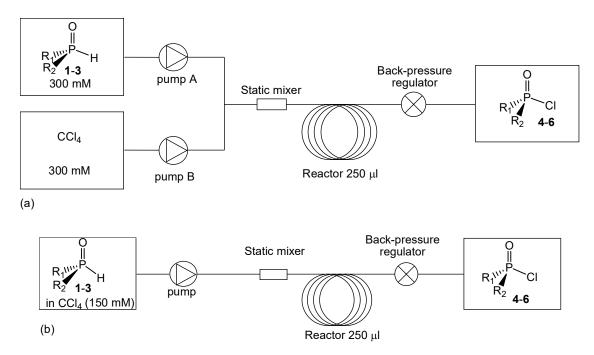
Scheme 1. Two different proposed reaction mechanisms of phosphine oxides and chalcogenides with tetrachloromethane.

(Please adjust; in a: the anion should be CCl3, not CHCl; in b: the substituent on P should be CCl3, not CCl4)

A continuous –flow setup was used to investigate different conditions for the transformation of secondary phosphine oxides **1-3** into the corresponding phosphonic chlorides **4-6** (scheme 2).

Scheme 2. Chlorination of phosphine oxides 1-3.

A screening was carried out to evaluate the effect of different solvents, temperature, residence time as well as the substituent on the phenyl ring for the synthesis of chlorides **4-6**. For the transformation of the secondary phosphine oxides **1-3** into the desired products, two separate syringe pumps were used to introduce a solution of the phosphine oxides (300 mM) and the carbon tetrachloride. In a first set-up, 1 equiv. of carbon tetrachloride was used, whereas in the second set-up a solution of pure CCl₄ (35 equiv.) was pumped into a microreactor chip of 250 µl volume via double T-mixer (scheme 3 (a)). The reaction mixture was collected in a flask and the product was isolated conveniently by immediate evaporation under a reduced pressure. Reactions in CCl₄ were carried out using a solution of compounds **1-3** in tetrachloromethane (150 mM) which was pumped directly through the flow reactor via a single syringe pump (scheme 3 (b)).



Scheme 3. Schematic representation of the continuous flow setup; a) with two separate syringe pumps and b) with one single syringe pump.

In one of our previous publications, the first example of the AT-like reaction in the absence of base was described [19]. It was demonstrated that (-)-(S)-tert-butylphenylphosphine oxide leads a after long time (75 h) at room temperature in tetrachloromethane to the formation of the corresponding chloride (R)-4 with a conversion of 90% and 42% ee (table 1, entry 2)[19]. This result encouraged us to apply this procedure to the reaction, initially, adopting the batch conditions. Our first experiment at room

temperature showed that a 90% conversion of rac-1 could be achieved with t_{res} of 62 min. To improve this result, other conditions were tested using this phosphine oxide. The reactions were carried out until complete transformation of **1-3** had occurred, or until the appearance of hydrolysis products.

Table 1. Key experiments in the optimization of the chlorination of phosphine oxides **1-3** to phosphinic chlorides **4-6** under continuous flow and batch conditions.

Flow conditions ^a					Batch conditions ^{a,d}		
entry	comp.	Solvent	conditions (t _{res} (min.), temp.)	conv. (%)	conditions (time (min.), temp.)	conv. (%)	
1	1	CCI ₄ ^b	25, 100 °C	88	420, 77 °C	≥99	
2	1	CCI ₄ ^b	62, 25 °C	95	4500, 25 °C [19].	90 ^{lit}	
3	1	CH ₂ Cl ₂	25, 100 °C	55	240, 40 °C	9	
4	1	MeCN	25, 100 °C	74	90, 60 °C	46	
5	1	toluene	25, 100 °C	≥99	180, 100 °C	≥99, ee=93%	
6	(R)-1	toluene	25, 100 °C	≥99, ee=96%	160, 100 C		
7	1	toluenec	25, 110 °C	≥99	420, 110 °C	≥99	
8	2	CCI ₄ b	25, 100 °C	84	420, 77 °C	88	
9	2	CCI ₄ b	42, 100 °C	90	420, 11 0		
10	2	CH ₂ Cl ₂	25, 100 °C	42	480, 40 °C	14	
11	2	MeCN	42, 100 °C	83	480, 60 °C	6	
12	2	toluene	25, 100 °C	≥99	180, 110 °C	≥99	
13	2	toluenec	25, 110 °C	≥99	240, 110 °C	21	
14	3	CCI4 ^b	25, 100 °C	≥99	90, 77 °C	≥99	
15	3	CH ₂ Cl ₂	25, 100 °C	36	300, 40 °C	18	
16	3	MeCN	25, 100 °C	88	720, 60 °C	56	
17	3	toluene	25, 120 °C	88	90, 100 °C	≥99	
18	3	toluene	42, 100 °C	≥99	90, 100 C	299	
19	3	toluenec	42, 130 °C	≥99	120, 100 °C	97	

^a reaction conditions: 35 equiv. of CCl₄ (v/v: 1:1), ^b CCl₄ as solvent, **1-3** (C = 150 mM), ^c reaction with 1 equiv. of CCl₄ (C = 300 mM), **1-3** (C = 300 mM), ^d batch conditions: **1-3** (C = 150 mM).

By using a back pressure regulator (BPR) to achieve the pressurization of superheating of solvents, we were able to perform the reactions in low-boiling point solvents such as dichloromethane at higher temperatures. And thus, the reaction in DCM at 100 °C during 25 min. of residence time, gave an average conversion of *tert*-butylphenylphosphine oxide of 55 %. This result is much better than the one obtained under traditional conditions at the boiling point of the solvent, because significant longer reaction times (240 min.) were required at 40 °C to obtain the corresponding product 4 with only 9 % conversion (entry 3). The influence of a more polar solvent as acetonitrile was also evaluated for these reactions. It was found that increasing the temperature to 100 °C enhanced the yield of the halogenation to 74 %. (entry 4). A quantitative conversion was obtained under flow conditions using toluene as a solvent in a short period of time (25 minutes) at 100 °C with an excess of CCl₄ (entry 5). With the optimized reaction conditions in hand, the reaction with the optical active phosphine oxide (*R*)-1 was carried out. Despite the high temperature, racemization did not occur and the chiral chloride (*S*)-4 was obtained with a high enantioselectivity of 96% ee (entry 6). To limit the amount of the perchlorinated reagent, the reaction with 1 equiv. of CCl₄ in toluene was performed and the quantitative conversion was obtained when the temperature was raised ten degrees to 110 °C (entry 7).

Next, the reactivity of the substituted phenyl ring analogues of **1**, such as *tert*-butyl-*para*-trifluoromethylphenylphosphine oxide (**2**) and *tert*-butyl-*para*-methoxyphenylphosphine oxide (**3**), were tested in the same flow setup and in batch.

First, we examined the effect of different solvents and conditions on the phosphine oxide **2** conversion. To get a satisfying amount of product **5** (88%) in batch, the reaction was heated in CCl₄ at reflux for 720 min. To obtain a similar result in flow, the reaction had to be performed for a residence time of 42 min. (entry 9). Similar to oxide **1**, in DCM, moderate conversions were obtained both under flow and batch conditions (entry 10), while an excellent result was achieved at 100 °C for a residence time of 25 minutes in toluene using an excess of CCl₄ (entry 12). When 1 equiv. of chlorinating agent was used, the temperature needed to be raised by 10 degrees in order to obtain a quantitative conversion. A similar result was unreachable under batch conditions with a 21% conversion after 240 min. at 110 °C. Both in this case and in previous cases regarding tert-butyl-para-trifluoromethylphenylphosphine oxide (**6**), the comparison of the flow method with the traditional batch one is particularly favourable.

The transformation of tert-butyl-para-methoxyphenylphosphine oxide (3) was evaluated in the same flow setup. Using CCl₄ as solvent afforded a quantitative conversion under mild conditions (25 min.,100 °C) (entry 14). Somewhat surprisingly, a similar result was obtained under batch conditions at the reflux temperature (77 °C) after 1,5 h. Also, acetonitrile perform well as solvent in this comparison. After 25 min. at 100 °C, the conversion was 88% and the differences in the reaction time were significant compared to the standard conditions. The exceptionally long reaction time in this case results from the lower temperature, which is the maximum that can be achieved under batch conditions. Adding electron-donating group such as a methoxy group to the phenyl ring did not accelerate the reaction in toluene under flow conditions. In this case, the reaction requires a longer retention time of 42 min. to achieve a quantitative conversion. A lower temperature of 100 °C is enough when an excess of CCl₄ was used in toluene, whereas in order to limit the amount of the reagent to 1 equiv., the flow temperature needed to be 130 °C. The excess tetrachloromethane can however be easily recuperated by simple distilation and can be reused.

In view of these results, it seemed interesting to study similar reactions under flow conditions with symmetric analogues of compounds 1-3: more sterically hindered di-tert-butylphosphine oxide (7) and the more reactive diphenylphosphine oxide (9).

The current synthetic methods producing the sterically demanding chloride **7** in high purity are mostly based on the oxidation of the corresponding highly reactive chlorophosphines and are therefore inconvenient to use [35]. The reaction of oxide **7** with 1 equiv. of CCl₄ was carried out in dichloromethane and toluene or in carbon tetrachloride as a solvent, in the temperature range from 60 to 150°C (Table 2).

Table 2. Key experiments in the optimization of the continuous flow reaction conditions for the synthesis of di-*tert*-butylphosphinic chloride (7).

		1	1	
entry	solvent	t _{res} ^a (min.)	temp. (°C)	conv. (%)
1	CH ₂ Cl ₂	25	100	≤1
2	CH ₂ Cl ₂	125 ^b	60	≤1
3	CCl ₄	25	100	≤1
4	CCI ₄	125	100	≤1

5	toluene	25	150	42
6	toluene	125	150	≥99

atres - residence time, b estimated on the basis of 1H and 31P NMR.

Heating the reaction mixture at 60°C in CH₂Cl₂ or at 100 °C in CCl₄ resulted in a conversion of less than 1% product, even if a residence time of 125 min was applied (Table 2, entries 1-5). The best result (≥99 %) was obtained in toluene at 150 °C and a residence time of 125 min (Table 2, entry 6). In the batch procedure, a total reaction time of two days and an elevated temperature over 100 °C were not sufficient to obtain chloride 7. On the one hand, high steric hindrance requires to apply quite drastic reaction conditions in order to obtain the product, on the other, drastic conditions lead to degradation and thus prevent obtaining the product in high yield. This was observed carrying out flow reactions with substrates such as diethyl- and diisopropylphosphine oxide. In both cases, the corresponding acids or mixtures of various compounds were obtained as product. These results are in accordance with the literature data describing the disproportionation reactions of alkyl phosphine oxides to the acids in the presence of even small amounts of chlorides formed during the reaction [^{36]}.

The reaction of diphenylphosphine oxide with 1 equiv. of CCl₄ was carried out in toluene which proves to be the most suitable solvent in the previous attempts and in the temperature range from 80 to 150°C (Table 3).

Table 3. Key experiments in the optimization of the continuous flow reaction conditions for the chlorination of diphenylphosphine oxide (9).

entry	t _{res} a (min.)	temp. (°C)	9 ^b (%)	10 ^b (%)	11 ^b (%)	12 ^b (%)
1	25	80	53	-	33	14
2	42	80	22	-	71	7
3	42	100	22	-	52	26
4	25	150	25	-	75	-
5	42	150	12	13	40	35
6	62	150	8	2	58	32
7	125	150	-	≤1	53	47

^a t_{res} – residence time, ^b estimated on the basis of ¹H and ³¹P NMR.

After the first attempts at 80 °C (Table 3, entry 1), it became clear that the poor formation of **10** was caused by hydrolysis of the reactive chloride in the presence of traces of moisture. The formation of the undesired acid **11** and anhydride **12** was confirmed by ¹H and ³¹P NMR analysis. Re-drying of toluene and prolonging the residence time to 42 min resulted in a higher conversion, but led to more side-product **11** formation (entry 2). Rising the reaction temperature up to 150 °C improved the conversion into **10** only to 13 % for 42 min of residence time (Table 7, entry 5). Interestingly, further studies have shown that reactions with a longer residence time of 62 and 125 min and a temperature of 150 °C, allowed to obtain higher conversions of **9**, but the amount of desired product was negligible (Table 3, entries 6-7).

Based on our experimental results, computational mechanistic studies were conducted to understand the chlorination reaction, especially the role of CCl₄ as previously proposed.

Theoretical section Considered mechanism

Phosphine oxide – phosphinous acid tautomerisation

$$R^1$$
 R^2 R^2 R^2 R^2

Scheme 4. Tautomerization of secondary phosphine oxide (left) P(V), to phosphinous acid (right) P(III).

It is known that pentavalent phosphine oxides undergo reversible tautomeric conversion to its corresponding trivalent phosphinous acid (scheme 4). The previous comparison of experimental and ab initio predicted absorption and VCD spectra has indicated that only one tautomeric structure - the pentavalent one - is predominant for phosphine oxide 1 in CHCl₃ solution ^[19]. However, the trivalent form is believed to be a very active compound in the mechanism of the reaction depicted in scheme 5, where a nucleophilic attack of the trivalent phosphorus atom on the electropositive chlorine atom creates a complex 13 between the chloro-substituted phosphorus cation and the anion CCl₃- ^[19]. The proton transfer-process takes place from the hydroxyl group to the carbanion with formation of final compounds-phosphinic chloride and chloroform.

Scheme 5. The proposed mechanism of chlorination reaction with CCl₄ as reported by Polavarapu et al.

There are however several points of dispute regarding this mechanism. Firstly, the phosphine oxide is much more thermodynamically stable and the equilibrium state of the reaction is significantly shifted to the left with an arguably very high energetic barrier between the two tautomers. This factor could significantly hamper the chlorination reaction, therefore, in order to estimate the tautomerisation barrier, the energy profile of the two types of conversion from pentavalent *tert*-butyl(phenyl)phosphine oxide (1) to its tautomeric trivalent form were examined. As previously proven for dimethylphosphine oxide, it can tautomerize to its trivalent form in two ways $^{[37]}$. Route 1 – where one molecule of phosphine oxide is engaged in transferring a proton from its phosphorus atom to oxygen. Via this route, only one hydroxyphosphine molecule is formed at once from one molecule of oxide. Route 2 – where two molecules of oxide form a loosely bonded dimer, stabilized probably by π - π stacking between the phenyl

rings, can exchange their P-H protons, in a cyclic transition state leading to two molecules of phosphine. Figure 1 depicts the transition states **TS1.1** and **TS1.2** of both routes. The transition states engaging more than two oxide molecules were not considered, assuming that the probability of such arrangement is statistically close to zero. (Gibbs free energy changes for various solvents and temperatures in case of *tert*-butyl(phenyl)phosphine oxide (1) are presented in table S1 supporting information.)

$$R^{2}$$
 R^{1} R^{2} R^{1} R^{2} R^{2} R^{1} R^{2} R^{2

Figure 1. Two plausible routes of tautomerization of phosphine oxides **1-3**. Breaking/forming bonds are marked with dashed lines. Structures **TS1.1** and **TS1.2** are visualized by GaussView6 software.

The energy barriers for route 2 are quite high, although significantly lower than for route 1 and slightly increase with the polarity of the solvent. This observation can be rationalized by invoking the fact that hydroxyphosphine is much less polar than the corresponding phosphine oxide and a proton transfer results in a decrease of the molecules dipole moment, which is energetically more disadvantageous in polar solvents. In each case, the applied temperature range had only little (ca. 1.5 kcal/mol) impact on ΔG^{\ddagger} . Such results are in accordance with the experiments since high yields of the chlorination reaction are obtained when the conditions are most suitable for the oxide-to-phosphine conversion. Using the same methodology, similar results were obtained for phosphine oxides 2 and 3. All tendencies are retained. The more polar the solvent is, the less favorable the formation of the phosphines becomes. The reaction barrier for the phenyl-substituted phosphines exhibit only a slight temperature dependence and bear a very close resemblance to the unsubstituted case. In the high temperatures range, route 1 could even gain a little on importance, but based on the calculations performed, route 2 is most probable as the primary mechanism for the phosphine oxide/hydroxyphosphine conversion. (table S2, S3 supporting information).

hydroxyphosphine – phosphinyl chloride reaction

The second question on the chlorination reaction is the role of CCl₄. In view of the retention of configuration, this reagent can acts as an electropositive chlorine atom donor. However, our results showed that the first stage requires some clarification with regard to Polavarapus's mechanism. The quasiphosphonium salt **13** (scheme 5; must have been replaced by an intermediate pentacoordinate "P(V) compound" (scheme 6, figure 2).

$$\begin{array}{c} \overset{\delta^{+}}{\text{CI}} \overset{\delta^{-}}{\text{CCI}_{3}} \\ \overset{\bullet}{\text{Hou}} \overset{\bullet}{\text{(s)}} \overset{\bullet}{\text{OH}} \end{array} \begin{array}{c} \overset{\bullet}{\text{CI}_{3}} \\ \overset{\bullet}{\text{CI}_{3}} \overset{\bullet}{\text{CI}_{3}} \\ \overset{\bullet}{\text{Hou}} \overset{\bullet}{\text{(s)}} \overset{\bullet}{\text{OH}} \end{array} \begin{array}{c} \overset{\bullet}{\text{CI}_{3}} \overset{\bullet}{\text{CI}_{3}} \\ \overset{\bullet}{\text{Hou}} \overset{\bullet}{\text{CI}_{3}} \overset{\bullet}{\text{CI}_{3}} \overset{\bullet}{\text{Hou}} \overset{\bullet}{\text{CI}_{3}} \overset{\bullet}{\text{Hou}} \overset{\bullet}{\text{CI}_{3}} \\ \overset{\bullet}{\text{Hou}} \overset{\bullet}{\text{CI}_{3}} \overset{\bullet}{\text{Hou}} \overset{\bullet}{\text{Hou}} \overset{\bullet}{\text{CI}_{3}} \overset{\bullet}{\text{Hou}} \overset{$$

Scheme 6. Suggested mechanism of action for CCl₄.

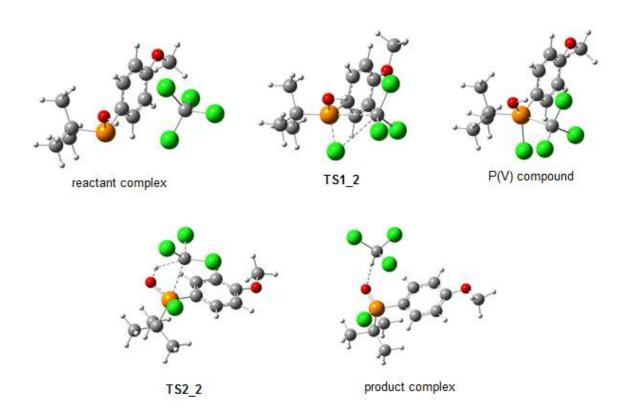


Figure 2. PES stationary point structures of reaction of 3 in toluene. Breaking/forming bonds and the hydrogen bond for product complex were marked with dashed lines. Structures visualized by GaussView6 software.

The used theoretical method of the applied level did not support the hypothesis that proton transfer takes place when a free or complexed $CCl_3^{(\cdot)}$ carbanion is considered. None of such stationary points (minima or transition states) could be localized on the potential energy surface (PES). Our modified approach enabled us to propose the second stage, i.e. the detachment of the CCl_3 group from the "P(V) compound" with simultaneous proton transfer from the hydroxyl group. The exemplary structures of PES stationary points of the chlorination reaction for compound 3 in toluene are shown in figure 2 (table S4 supporting information).

In the course of the reaction, the "reactant complex" – stabilized most probably by weak interaction between the lone pairs of the chlorine atoms and the phenyl ring's π orbitals – is attacked by the lone pair of the phosphorus atom on one of the electropositive CCl₄-chlorine atoms creating a slightly distorted, hypervalent P(V)-trigonal bipiramidal structure. The CCl₃-group is here in the apical position. The distortion from the ideal geometry is caused by steric hindrance of the bulky *tert*-butyl group and the chlorine substituents. Subsequent departure of that apical moiety with simultaneous proton transfer

from the equatorial hydroxyl group (TS2.2) results in the formation of the "product complex" composed of phosphinyl chloride and chloroform. The final complex is in turn stabilized by a hydrogen bond between the phosphinic chloride oxygen atom lone pair and the proton of CHCl3. It is worth noting that TS2.1 from scheme 6 is not an as usual S_N2-backside transition state, but rather a 'lateral' one in which one C-CI bond in CCI4 is loosened by the lone pair attack on the chlorine atom enabling simultaneously the phosphorus atom to accommodate (by expanding its coordination number) the nascent CCI₃ group. The word attack should perhaps be even understood rather as an insertion of a lone pair between carbon and the chlorine atom, weakening the C-Cl bond by charge-transfer donation of electron density from the lone pair to the anti-bonding $\sigma_{\mathcal{C}-\mathcal{C}l}^*$ orbital than a nucleophilic attack on CI sensu stricto. Although rather unusual, TS2.1 was the only one eventually found by the QST2 procedure [38] and additionally, the internal reaction coordinate (IRC [39] analysis confirms that PES minima called "reactant complex" and the "P(V) compound" are in fact connected by it. As previously mentioned - no other transition states capable of connecting the basins of the aforementioned minima or leading to a free or complexed CCI₃(-) carbanion were localized. Moreover, there exist fully analogous reaction coordinate structures both for phosphine oxide 1 and 2. We therefore claim that such mechanism is plausible, despite its high energy barriers (supporting information tables S4-S6). The latter could be overcome by employing elevated temperatures and/or innovative laboratory techniques allowing high and efficient heat transfer as is precisely the case in the flow-setup. Our proposal for the formation of the three-membered transition state TS2.1 is further strengthened by Appel's hypotheses [40]. Appel suggested the formation of a similar transient state in the reactions of phosphine derivatives R₃P with CCl₄, only if R is not a strongly electron-donating group, otherwise the formation of an ionic form type 13 has been postulated. Based on literature data and our current research, we can conclude that the less nucleophilic the phosphorus atom is, the more likely it is to form a non-ionic intermediate (figure 3.). The monoalkyl phosphonate R(RO)POH is not reactive enough to function as productive nucleophile in the reaction with CCl₄ but reacts with more active CBr₄ without base [41-42]. Because dialkyl phosphites (RO)₂POH are even less reactive phosphorus species toward CCl4, the chlorination reaction only occurs in the presence of amines via the corresponding dialkyl phosphite anion (RO)₂PO⁻ [43].

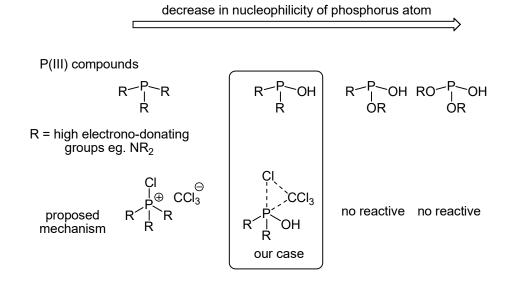


Figure 3. Comparison of the reactivity and the proposed intermediates for the reaction of different (PIII) compounds with CCl₄ without the presence of a base.

Similarly as in the case of the tautomerization, the thermodynamics value from tables 4-6 (supporting information) are only minorly temperature – dependent and in various solvents the values ΔG^{\ddagger} and ΔG for the chlorination reaction are comparable. The impact of the solvent polarity on the overall course of

the chlorination reaction should be considered in the context of two stages, I and II. As the calculations show, the formation of a less polar dimer **TS1.2** will be preferred under non-polar conditions. Contrary to reaction I, reaction II proceeds effectively in more polar solvents. This can be explained by the fact that the resulting phosphinic chlorides are much more polar than the starting phosphines. Although, in view of the reaction mechanism, the non-polar "P(V) compound" formed during the reaction prefers non-polar conditions. Considering these three factors and based on the experimental results, the best yields of the total reaction (stages I and II) are in general obtained under conditions favoring elevated temperatures and low polarity solvents (CCI₄ and toluene).

We have excluded a mechanism involving a nucleophilic attack of the phosphine on CCl₄ due to the results of an experiment with an optically active compound where we obtained a product with retention of configuration. The formation of a quasiphosphonium salt and a pentavalent phosphorus species with two most electronegative groups at the apical positions should finally lead to a phosphinic chloride with inversion (scheme 7).

$$\begin{array}{c} & & & & \\ & & &$$

Scheme 7. Alternative reaction mechanism of phosphine oxides **1-3** with CCl₄ with inversion of configuration.

It is possible, in principle, to obtain a product with retention of configuration in this way. However, all attempts to find PES minima according to scheme 8 revealed that it is impossible (at least at the level of theory applied) to find any of the potential stable energetic minima corresponding to the presented structures. Such a result can be rationalized by a high steric congestion and unfavourable electrostatic interactions between the chlorine atom and the trichloromethyl group in the postulated transition states during pseudorotation.

$$\begin{array}{c} Cl_{3}C \\ Cl_{4}C \\ Cl_{5}C \\$$

Scheme 8. Alternative mechanism of phosphine oxides **1-3** with CCl₄ assuming pseudorotation process.

Conclusion

In exploring the chlorination process to poduce phosphinic chlorides, flow chemistry was found to give significant enhancements in reaction rates and yields compared to the corresponding batch processes. Selected phosphinic chlorides with at least one *tert*-butyl group **4**, **5**, **6**, **8**, can be simply prepared via halogenation of the corresponding P(O)H compounds with CCl₄ under flow conditions. It was shown that mono-substituted *tert*-butyphosphine oxides **1-3** react with carbon tetrachloride with formation of the corresponding chlorides **4-6** in excellent conversions (up to \geq 99 %), reasonable residence times (25-125 min.) and in case of optically active compound (R)-**1a** with high enantiomeric excess (96 %).

From our theoretical results, we showed that due to the unusually high energy barriers associated with the rate-determining step of the chlorination reaction and the tautomerization process, the high yields in the above-discussed reactions can be achieved under certain conditions: 1) moderate temperature and long-time batch reactions, 2) raised temperature and relatively short-time batch reactions, 3) raised temperature and short-time reactions using a highly sufficient heat-transfer method (flow chemistry). Therefore, it appears flow chemistry is the most appropriate method to produce the chloride purely under mild reaction conditions. In case of phosphine oxides, the steric hindrance induced by *tert*-butyl group is necessary to make this attempt successful.

We also demonstrated that the hitherto-postulated mechanism of such synthesis demands a revision in order to be reconcilable with the obtained theoretical data. It can now be postulated that: 1) the formation of the reactive trivalent tautomer of phosphine oxide takes place in a concerted transition state where two phosphine oxide molecules interchange their protons simultaneously, 2) the tetravalent quasiphosphonium salt is not a transition state of this reaction, 3) the rate-determining step of the chlorination reaction is the formation of a hypervalent, pentacoordinate phosphorus intermediate that subsequently undergoes further transformation to the reaction products. In accordance with experimental and theoretical data, the alternative mechanistic paths with electrophilic CCl₄ could be excluded.

Experimental section

Liquid reagents were used in neat form and, if necessary, distilled prior to use. The continuous flow reactions were performed using a fully automated microreactor Asia 120 System (Syrris) (Table S7) fitted with a glass microreactor chip of 250 µl internal volume and 1 x 100 µl, and 1 x 50 µl syringes

(ILS). The reactions were performed at temperatures up to 150 °C using an Asia Heater. To prevent the formation of gas bubbles in the microreactor chip during reactions at high temperatures, pressure of 10 barg was used because the temperatures of the reactions in most cases exceeded the boiling points of solvents at standard conditions.

Barg refers to the gauge pressure, a relative pressure when the reference is atmospheric pressure (1 bar).

All reagents were purchased from Sigma-Aldrich except: racemic and optically active t-butylphenylphosphine oxide (1, (R)-1a), t-butyl-para-trifluoromethylphenylphosphine oxide (2), t-butyl-para-methoxyphenylphosphine oxide (3), and were used as received, if necessary, distilled prior to use.

Synthetic procedures

The microreactor was rinsed with acetone before use and allowed to dry. Subsequently, the microreactor was filled with the phosphine oxide dissolved in the corresponding solvent in the first pump and carbon tetrachloride in the second using flow rates of 200-250 µl min⁻¹ for 5 min. Finally, a mixture of reagents was pumped through the microreactor with a flow rate corresponding to an applied ratio and a residence time.

Selected approaches were performed using previously mixed reagents in a 1: 1 eq. ratio, pumping these using a single syringe pump and appropriate flow rate.

After a steady state period (25 min.-125 min. depending on the flow rate, total volume of 250 μ l), a sample was collected to be analyzed by ¹H, ³¹P NMR. Excess of solvent was evaporated using a vacuum evaporator for 1-2 min., and the crude product was analyzed by ¹H, ³¹P NMR again. The ¹H and ³¹P NMR spectra of all obtained phosphinyl chlorides are consistent with the data reported in the literature.

tert-butyl-para-trifluoromethylphenylphosphine oxide (2)

To a solution of p-(trifluoromethyl)phenyl dichlorophosphine (3.6 g, 14.5 mmol) in dry diethyl ether, the 2 M solution of tert-buthylmagnesium chloride (1.68 g, 14.5 mmol) in diethyl ether was added under an argon atmosphere at -30°C. The mixture was stirred at room temperature for 12 hours. After refluxing the solution for 2 hours, the mixture was then cooled to 5°C and 6 M aqueous HCl

was added dropwise. The product was extracted with chloroform. The organic layer was washed with 0.7 M NaOH and water, dried over MgSO₄ and concentrated under a reduced pressure.

White solid; yield: 90 % (3.28 g). ^{31}P NMR (81 MHz, CDCl₃) δ (ppm) = 45.7. ^{19}F (188 MHz, CDCl₃) δ (ppm) = -62.6. ^{1}H NMR (500 MHz, CDCl₃) δ (ppm) 1.17 (d, 9H, $^{3}J_{PH}$ = 17.1 Hz, C(CH₃)₃), 7.21 (d, 1H, $^{1}J_{PH}$ = 457.1 Hz, P(O)H), 7.75-7.79 (m, 2H, 2x ArH), 7.79-7.86 (m, 2H, 2x ArH). ^{13}C NMR (50 MHz, CDCl₃) δ (ppm) = 21.9 (s, C(CH₃)₃), 30.8 (d, $^{1}J_{PC}$ = 69.6 Hz, C(CH₃)₃), 122.2 (q, $^{1}J_{CF}$ = 272.2 Hz, CF₃), 125.3 (dq, $^{3}J_{CP}$ = 6.3 Hz, $^{3}J_{CF}$ = 3.6 Hz, 2x_m-(C₆H₄P(O)),130.6 (q, $^{2}J_{CF}$ = 32.3 Hz, p-(C₆H₄P(O)), 133.7 (d, $^{2}J_{PC}$ = 19.0 Hz, 2x o-(C₆H₄P(O)), 143.1 (d, $^{1}J_{CP}$ = 14.7 Hz, *ipso*-(C₆H₄P(O)). MS (CI): [M+1] 251.1.

tert-butyl-para-methoxyphenylphosphine oxide (3)

To a solution of 3.17g (20 mmol) *tert*-butyldichlorophosphine in dry diethyl ether (50 ml), 4.23g (20 mmol) of 4-methoxyphenylmagnesium bromide in dry THF was added under an argon atmosphere at -30°C. The mixture was stirred at this temperature for 2 hours and then the cooling bath was removed. The reaction was performed at room temperature for the next 12 hours. After

refluxing the solution for 2 hours, the mixture was cooled to 5°C and 6 M aqueous HCl was added dropwise. The product was extracted with chloroform. The organic layer was washed with 0.7 M NaOH/water, dried over MgSO₄ and concentrated under a reduced pressure.

White solid; yield: 95 % (4.23g). ³¹P NMR (81MHz, CDCl₃) δ (ppm) = 47.1. ¹H NMR (200 MHz, CDCl₃) δ (ppm) = 1.10 (d, 9H, ³J_{PH} = 17.1 Hz, C(CH₃)₃), 3.83 (s, 3H, OCH₃), 6.96 (d, 1H, ¹J_{PH} = 451.6 Hz, P(O)H), 6.92-7.04 (m, 2H, 2x ArH), 7.50-7.66 (m, 2H, 2x ArH). ¹³C NMR (50 MHz, CDCl₃) δ (ppm) =

22.1 (s, $C(\underline{C}H_3)_3$), 30.7 (d, $^1J_{PC}$ = 70.4 Hz, $\underline{C}(CH_3)_3$), 53.9 (s, OCH₃), 112.8 (d, $^2J_{PC}$ = 12.9 Hz, 2x o-C₆H₄P(O)), 118.5 (d, $^1J_{PC}$ = 95.6 Hz, *ipso*-C₆H₄P(O)), 131.3 (d, $^3J_{PC}$ = 11.4 Hz, 2x m-C₆H₄P(O)), 163.9 (s, p-C₆H₄P(O)).

MS (CI): [M+1] 213.1.

tert-butyl-phenylphosphinyl chlorides 4 and (S)-4

White solid. $[\alpha]_D^{25} = -23.0$ (benzene, c = 0.910), ee = 96 %.

³¹P NMR (81MHz, CDCl₃) δ (ppm) = 74.1. ¹H NMR (500 MHz, CDCl₃) δ (ppm) = 1.28 (d, 9H, ³J_{PH} =18.0 Hz, C(CH₃)₃), 7.46-7.52 (m, 2H, 2x ArH), 7.59-7.62 (m, 1H, ArH), 7.84-7.88 (m, 2H, 2xArH). ¹³C NMR (50 MHz, CDCl₃) δ (ppm) = 22.8 (s, C(<u>C</u>H₃)₃), 39.0 (d, ¹J_{PC} = 78.4 Hz, <u>C</u>(CH₃)₃), 128.4 (d, ²J_{PC} = 12.4 Hz, 2x *o*-C₆H₄P(O)), 129.8 (d,

 1 J_{PC} = 102.8 Hz, *ipso*-C₆H₄P(O)), 132.1 (d, 3 J_{PC} = 2.1 Hz, 2x *m*-C₆H₄P(O)), 132.6 (s, *p*-C₆H₄P(O)). HRMS calculated for C₁₀H₁₄CIOP = 217.0549, found 217.0552.

(-)-(S)-tert-buty/phenylphosphinyl chloride (4) (batch)

To a solution of 0.045 g (0.2469 mmol) of (+)-(R)-t-buty/phenylphosphine oxide **1a**, [α]_D + 31 (c = 20.0, chloroform), in 0.88 ml of anhydrous toluene, a solution of dry carbon tetrachloride 0.023 ml (0.2469 mmol) was added. The reaction mixture was stirred at 100°C for 3 hours, after which ³¹P NMR analysis of the reaction mixture indicated the complete disappearance of the starting phosphine oxide. Evaporation of the solvent gave a crude product, which was purified by column chromatography. (-)-(S)-t-buty/phenylphosphinyl chloride, ee = 93%, [α]_D ²⁵ = -28.5 (benzene, c = 1.0) isolated by column chromatography Chiralcel OD-H, 5% iPrOH in hexane, 0.5 ml/min, t_R [min.] = 20.5.

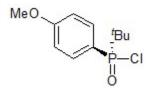
tert-butyl-para-trifluoromethylphenylphosphinyl chloride (5)

¹H NMR (500 MHz, CDCl₃) δ (ppm) = 1.24 (d, 9H, 3 J_{PH} = 18.9 Hz, C(CH₃)₃), 6.98-7.03 (m, 2H, 2xArH), 7.76-7.83 (m, 2H, 2xArH). 13 C NMR (125 MHz, CDCl₃) δ (ppm) = 24.1 (s, C(<u>C</u>H₃)₃), 39.1 (d, 1 J_{PC} = 78.3 Hz, <u>C</u>(CH₃)₃)), 125.2 (dq, 3 J_{CP} = 6.3 Hz, 3 J_{CF} = 3.6 Hz, 2x *m*-(C₆H₄P(O)), 125.5 (q, 1 J_{FC} = 274.1 Hz, CF₃), 128.6 (q, 2 J_{CF} = 32.3 Hz, *p*-(C₆H₄P(O)), 133.2 (d, 2 J_{PC} = 19.0 Hz, 2x *o*-

 $(C_6H_4P(O))$, 134.1 (d, ${}^1J_{PC}$ = 14.7 Hz, ipso- $(C_6H_4P(O))$. ${}^{31}P$ NMR (202 MHz, CDCl₃) δ (ppm) = 69.1. ${}^{19}F$ NMR (188 MHz, CDCl₃) δ (ppm) = -62.7.

HRMS calculated for $C_{11}H_{13}CIF_3OP = 285.0423$, found 285.0427.

tert-butyl-para-methoxyphenylphosphinyl chloride (6)



¹H NMR (500 MHz, CDCl₃) δ (ppm) = 1.22 (d, 9H, ³J_{PH} 18.7 Hz, C(C<u>H₃</u>)₃), 3.85 (s, 3H, OCH₃), 6.92-7.04 (m, 2H, 2xArH), 7.69-7.85 (m, 2H, 2xArH). ¹³C NMR (125 MHz, CDCl₃) δ (ppm) = 24.5 (s, C(<u>C</u>H₃)₃), 33.1 (d, ¹J_{PC} = 70.7 Hz, <u>C</u>(CH₃)₃)), 56.4 (s, OCH₃), 115.2 (d, ²J_{PC} = 12.3 Hz, 2x *o*-C₆H₄P(O)), 120.8 (d, ¹J_{PC} = 96.7 Hz, *ipso*-C₆H₄P(O)), 133.7 ((d, ³J_{PC} = 12.0 Hz, 2x *m*-C₆H₄P(O)),

163.9 (s, p-C₆H₄P(O). ³¹P NMR (81 MHz, CDCl₃) δ (ppm) = 71.8. HRMS calculated for C₁₁H₁₆ClO₂P = 247.0662, found 247.0656.

di-tert-buty/phosphinyl chloride (8)

¹H NMR (200 MHz, CDCl₃) δ (ppm) = 1.38 (d, 18H, ³J_{PH} = 17.0 Hz, 2x P(O)(CC<u>H₃</u>)₃). ¹³C NMR (125 MHz, CDCl₃) δ (ppm) = 41.6 (d, ¹J_{PC} = 61.4 Hz, <u>C</u>(CH₃)₃), 26.7 (s, P(O)(C<u>C</u>H₃)₃). ³¹P NMR (202 MHz, CDCl₃) δ (ppm) = 94.7. HRMS calculated for C₈H₁₈CIOP = 197.0863 found 197.0862.

Theoretical section

All the structures were optimized using the density functional theory as implemented in the Gaussian 16 software. Due to the lack of any previous functional benchmark, APFD/6-311+G(d,p) was used as the optimization method as proposed by Gaussian 16 developers [34]. More accurate single-point energies were computed using the APFD/mg3s//APFD/6-311+G(d,p) level of theory (mg3s [35] is a modified Pople's 6-311++G** triple-zeta basis set with polarization functions added to all heavy atoms).

All geometries were confirmed to be appropriate potential energy surface (PES) stationary points (i.e. minima and transition states) by frequency calculation. Thermal corrections for enthalpy and entropy contributions at the applied temperature ranges were provided by vibrational analysis within the rigid rotor/harmonic oscillator/ideal gas approximation [34]; the scaling factor was chosen to be 0.98. The solvent was modeled only by continuous model (PCM) approximation (no more elaborate methods like SMD [36] were applied for calculating the free energy of solvation ΔG_{solv}).

Total changes of reaction Gibbs free energy at a given temperature – ΔG^{temp} and the reaction barrier heights – ΔG^{\ddagger} were computed by the most rudimentary scheme as the difference between the sum of free energy of the products and the sum of free energy of the reactants in the solvent – eq. (1)-(3).

$$G_{i}^{temp} = E_{i}^{electr} + dG_{i}^{temp} \tag{1}$$

$$\Delta G_{i}^{temp} = G_{i}^{temp} - \sum_{j}^{free\ substrates} G_{j}^{temp} \tag{2}$$

$$\Delta G^{temp} = \sum_{k}^{free\ products} G_{k}^{temp} - \sum_{j}^{free\ substrates} G_{j}^{temp} \tag{3}$$

Symbols used in these equations mean:

eq. (1) – G_i^{temp} is the calculated free energy of *i*-th species, be it substrate or product, at a given temperature; E_i^{electr} = its APFD/mg3s//APFD/6-311+G(d,p) electronic energy; dG_i^{temp} is the thermal correction to the electronic energy at a given temperature obtained from vibrational analysis;

eq. (2) $-\Delta G_i^{temp}$ = the free energy change of *i*-th species relative to the sum of the substrates free energy which was adopted as reference point in the calculation of ΔG_i – calculating ΔG^{\ddagger} is an exemplary case, where $G_i = G_{TS}$;

eq. (3) – ΔG^{temp} is the total reaction Gibbs free energy change at a given temperature.

Association Content

Supporting Information

Supporting Information available. Segmental experiment data, ¹H, ³¹P, ¹³C and ¹⁹F NMR data for all compounds are provided. The Supporting Information is available free of charge on the ACS Publication website at DOI: xxx

Author Information

Corresponding Author

*E-mail: draj@cbmm.lodz.pl (J. Drabowicz), E-mail: ajasiak@cbmm.lodz.pl (A.Jasiak)

ORCID

Józef Drabowicz: 0000-0002-4899-5970

Aleksandra Jasiak: 0000-0003-1570-5372

Acknowledgement

The project was financed by the National Science (NCN), Poland on the basis of the decision number UMO-2014/15/B/ST5/05329.

References and Endnotes

- [1] K.M. Pietrusiewicz, M. Zabłocka, Chem. Rev., 1994, 9, 1375.
- [2] D. Herault, D. H. Nguyen, D. Nuel, G. Buono, Chem. Soc. Rev., 2015, 44, 2508-2523.
- [3] N. Z. Kiss, G. Keglevich, Curr. Org. Chem., 2014, 18 (21), 2673-2690.
- [4] Y. Zhou, G. Wang, Y. Saga, R. Shen, M. Goto, Y. Zhao, L. B. Han, *J. Org. Chem.*, **2010**, 75, 7924-7927.
- [5] R. Nallagonda, N. Thrimurtulu, Ch. M. R. Volla, Adv. Synth. Catal., 2018, 360, 255-260.
- [6] M. A. del Åguila-Sánchez, N. M. Santos-Bastos, M. C. Ramalho-Freitas, J. G. López, M. Costa de Souza, J. A. L. Camargos-Resende, M. Casimiro, G. Alves-Romeiro, M. J. Iglesias, F. López Ortiz, *Dalton Trans.*, **2014**, 43, 14079-14091.
- [7] D. L. J. Clive, S. Kang, J. Org. Chem., 2001, 66, 6083-6091.
- [8] M. Oliana, F. King, P. N. Horton, M. B. Hursthouse, K. K. Hii, *J. Org. Chem.*, **2006**, 71 (6), 2472-2479.
- [9] M. Yuan, I. I. Mbaezue, Z. Zhou, F. Topic, Y. S. Tsantrizos, *Org. Biomol. Chem.*, **2019**, 17, 8690-8694.
- [10] M. Hatano, T. Miyamoto, K. Ishihara, Org. Lett., 2007, 9, 22, 4535-4538.
- [11] P. Schrögel, M. Hoping, W. Kowalsky, A. Hunze, G. Wagenblast, Ch. Lennartz, P. Strohriegl, *Chem. Mater.*, **2011**, 23, 22, 4947-4953.
- [12] L. Liu, A-A. Zhang, Y. Wang, F. Zhang, Z. Zuo, W-X. Zhao, C-L. Feng, W. Ma, *Org. Lett.*, **2015**, 17, 9, 2046-2049.
- [13] L. A. Reiter, B. P. Jones, J. Org. Chem., 1997, 62 (9), 2808-2812.
- [14] W. W. Metcalf, W. A. van der Donk, Annu Rev Biochem., 2009, 78, 65-94.
- [15] A. A. Sayed, A. Simeonov, C. J., Thomas, J. Inglese, Ch. P. Austin, D. L. Williams, *Nat. Med.*, **2018**, 14 (4), 407-412.
- [16] M. M. Abdou, P. M. O'Neill, E. Amigues, M. Matziari, Drug Discovery, 2019, 24 (3), 916-929.
- [17] M. D. Sørensen, L. K. A. Blæhr, M. K. Christensen, T. Høyer, S. Latini, P.-J. V. Hjarnaa, F. Björkling, *Bioorg. Med. Chem.*, **2003**, 11, 5461-5484.
- [18] W. J. Moree, G. A. van der Marel, J. H. van Boom, R. M. J. Liskamp, *Tetrahedron*, **1993**, 49 (47), 11055-11064.
- [19] F. Wang, P. L. Polavarapu, J. Drabowicz, M. Mikołajczyk, J. Org. Chem., 2000, 65, 7561-7565.
- [20] B. A. Trofimov, N. K. Gusarova, P. A. Volkov, N. I. Ivanova, K. O. Khrapova, *Heteroat. Chem.*, **2016**, 27 (1), 44-47.
- [21] S. S. Le Corre, M. Berchel, H. Couthon-Gourvès, J. P. Haelters, P. A. Jaffrès, *Beilstein J. Org. Chem.*, **2014**, 10, 1166-1196.
- [22] Y. Ou, Y. Huang, Z. He, G. Yu, Y. Huo, X. Li, Y. Gao, Q. Chen, *Chem. Commun.*, **2020**, 56, 1357-1360.
- [23] Y. Zhou, G. Wang, Y. Saga, R. Shen, M. Goto, Y. Zhao, L. B. Han, *J. Org. Chem.*, **2010**, 75, 7924-7927.
- [24] J. Eljo, G. K. Murphy, Tetrahedron Lett., 2018, 59, 2965-2969.
- [25] E. Müller, H. G. Padeken, Chem. Ber., 1967, 100, 521-532.
- [26] M. J. P. Harger, A. Smith, J. Chem. Soc., Perkin Trans., 1990, 1447-1451.
- [27] V. Kumar, M. P. Kaushik, *Chem. Lett.*, **2006**, 35 (3), 312-313.
- [28] B. Kaboudin, A. Donyavi, F. Kazemi, Synthesis, 2018, 50 (01), 170-174.

- [29] G. W. Kenner, A. R. Todd, F. J. Weymouth, J. Chem. Soc., 1952, 3675-3681.
- [30] F. R. Atherton, H. T. Openshaw, A. R. Todd, J. Chem. Soc., 1945, 660-663.
- [31] V. Mitova, N. Koseva, K. Troev, RSC. Adv., 2014, 4, 64733.
- [32] C. G. E. Fleming, A. M. Z. Slawin, K. S. Athukorala Arachchige, R. Randall, M. Bühl, P. Kilian, *Dalton Trans.*, **2013**, 42, 1437-1450.
- [33] A. Jasiak, G. Mielniczak, K. Owsianik, M. Koprowski, D. Krasowska, J. Drabowicz, *J. Org. Chem.*, **2019**, 84, 2619-2625.
- [34] O. I. Kolodiazhnyi, *Phosphorus, Sulfur and Silicon and the Relat. Elem.*, **2019**, 194, 396-400.
- [35] D. F. Brayton, K. I. Goldberg, W. Kaminsky, D. M. Heinekey, *Phosphorus, Sulfur and Silicon and Relat. Elem.*, **2008**, 183, 2534-2540.
- [36] G. Aksnes, P. Majewski, Phosphorus and Sulfur and Silicon and Relat. Elem., 1986, 26, 261-274.
- [37] D. Vinche, P. Bagi, P. Åbrányi-Balogh, *Phosphorus and Sulfur and Silicon and Relat. Elem.*, **2019**, 194, 359-360.
- [38] Ch. Peng, H. B. Schlegel, Isr. J. Chem., 1993, 33, 449-454.
- [39] K. Fukui, Acc. Chem. Res., 1981, 14, 363-368.
- [40] R. Appel, Angew. Chem. In. Ed., 1975, 14, 801-811.
- [41] O. I. Kolodiazhnyi, E. V. Grishkun, *Phosphorus and Sulfur and Silicon and Relat. Elem.*, **1995**, 103, 191-197.
- [42] B. Xiong, Y. Zhou, Ch. Zhao, M. Goto, S-F. Yin, L-B. Han, Tetrahedron, 2013, 69, 9373-9380.
- [43] A. Kong, R. Engel, Bull. Chem. Soc. Jpn., 1985, 58, 3671-3672.