

Cite this: Phys. Chem. Chem. Phys., 2012, 14, 12773-12793

www.rsc.org/pccp PAPER

# Kinetics of $\alpha$ hydrogen abstractions from thiols, sulfides and thiocarbonyl compounds $\dagger$

Aäron G. Vandeputte, Maarten K. Sabbe, Marie-Françoise Reyniers\* and Guy B. Marin

Received 6th April 2012, Accepted 29th June 2012 DOI: 10.1039/c2cp41114h

Hydrogen abstraction reactions involving organosulfur compounds play an important role in many industrial, biological and atmospheric processes. Despite their chemical relevance, little is known about their kinetics. In this work a group additivity model is developed that allows predicting the Arrhenius parameters for abstraction reactions of  $\alpha$  hydrogen atoms from thiols, alkyl sulfides, alkyl disulfides and thiocarbonyl compounds by carbon-centered radicals at temperatures ranging from 300 to 1500 K. Rate coefficients for 102 hydrogen abstractions were obtained using conventional transition state theory within the high-pressure limit. Electronic barriers were calculated using the CBS-QB3 method and the rate coefficients were corrected for tunneling and hindered rotation about the transitional bond. Group additivity values for 46 groups are determined. To account for resonance and hyperconjugative stabilization in the transition state, 8 resonance corrections were fitted to a set of 32 reactions. The developed group additivity scheme was validated using a test set containing an additional 30 reactions. The group additivity scheme succeeds in reproducing the rate coefficients on average within a factor of 2.4 at 300 K and 1.4 at 1000 K. Mean absolute deviations of the Arrhenius parameters amount to, respectively, 2.5 kJ mol<sup>-1</sup> for  $E_a$  and 0.13 for log A, both at 300 and 1000 K. This work hence illustrates that the recently developed group additivity methods for Arrhenius parameters extrapolate successfully to hetero-element containing compounds.

## 1 Introduction

Despite the fact that sulfur compounds play an important role in many atmospheric, biological and chemical processes, <sup>1-3</sup> large parts of their chemistry remain largely unknown. Recent studies have shown that reactions involving organosulfur compounds occur *via* complex radical chemistries making it hard to derive a reaction mechanism and extract reliable rate coefficients from experimental data only. <sup>4-10</sup> Often, the decomposition of small organosulfur compounds is accompanied with the formation of large chain polysulfides, <sup>11</sup> which can result in deficient sulfur balances if those compounds remain undetected. Extended reaction networks accounting for the formation of heavier sulfur compounds can help in identifying unknown species. Recently, automatic reaction network generating tools

have become available that allow description of complex radical chemistries at the molecular level. <sup>12</sup> Radical reaction networks can easily contain up to thousands of reactions and for each reaction reliable rate coefficients need to be at hand. Since hydrogen abstraction reactions involving organosulfur compounds play an important role in the free-radical chemistry of many processes such as polymerization, combustion, pyrolysis and steam cracking of hydrocarbons, <sup>8,13</sup> kinetic data for this reaction family are indispensable for reaction network generation.

Despite the increase in computational performance, *ab initio* methods still remain too demanding to calculate all the required rate coefficients, in particular for the larger species in the network. To keep the effort tractable, kinetic parameters are frequently obtained using kinetic correlations. <sup>14–20</sup> The most popular correlation is without doubt the Bell–Evans–Polanyi relationship, which correlates the activation energy for reactions within the same reaction family to the reaction enthalpy. <sup>14,15</sup> Many extensions to the Bell–Evans–Polanyi (BEP) relationship have been proposed in order to increase its accuracy. However, the introduction of additional parameters in the relationship limits its applicability in practice. Two such extended models are the intersecting parabolas (IP) method <sup>16</sup> and the Blowers and Masel model. <sup>17</sup> The major limitation of these BEP-type methods is that only activation energies can be estimated.

Laboratorium voor Chemische Technologie, Ghent University, Krijgslaan 281 S5, B-9000 Gent, Belgium.

E-mail: MarieFrancoise.Reyniers@Ugent.be; Fax: +32 92644999; Tel: +32 92649655

† Electronic supplementary information (ESI) available: Rate coefficients, tunneling coefficients and symmetry numbers for all reactions presented in this work and B3LYP/6-311G(2d,d,p) geometries for all reactants, products and transition states. Guidelines for the determination of the symmetry numbers are provided. See DOI: 10.1039/c2cp41114h

Pre-exponential factors hence have to be obtained from other sources.

Alternative methods that can model both Arrhenius parameters rely on the additivity<sup>21</sup> of enthalpy and entropy in the transition state or on the reaction class approach.<sup>22–33</sup> Sumathi et al.<sup>27,28</sup> proposed a method to obtain accurate kinetic data for hydrogen abstraction reactions using supergroups that encompass the reactive moiety of the transition state structure. The major advantage of these supergroups is that they can account for non-atom-centered contributions, i.e. contributions originating from interactions between non-adjacent groups, for example cis/trans or gauche interactions. Supergroups are larger than the commonly used Benson-like groups, resulting in the total amount of possible supergroups outnumbering the amount of their Benson analogues. Truong et al.<sup>29</sup> used reaction class transition state theory to predict rate coefficients for hydrogen abstraction reactions between methyl and alkanes<sup>30</sup> and between hydrogen and alcohols.<sup>32,33</sup> In this approach the rate coefficient of a target reaction can be calculated by multiplying the rate coefficient of a reference reaction with a set of four correction factors accounting for effects of symmetry, tunneling, partition function and potential energy. In this work, the group additivity (GA) method as proposed by Saeys et al.25 and further extended by Sabbe et al.26 is used to model the kinetics of hydrogen abstractions involving organosulfur compounds. This method makes use of the additivity of enthalpy and entropy for reactants and transition state. This allows us to obtain the kinetic parameters as perturbations to a reference reaction. The group additivity values (GAVs) can be obtained from high-level quantum chemical calculations. The method has proven to be successful in predicting rate coefficients of addition reactions and hydrogen abstractions for hydrocarbons<sup>26,34</sup> and H<sub>2</sub> additions, 1,2-hydrogen shifts and cyclization reactions for silicon-containing compounds.35-37

The aim of this work is to extend the previously developed additivity schemes for Arrhenius parameters of hydrogen abstraction reactions between hydrocarbons to sulfur containing compounds. <sup>25,26</sup> To this end, Arrhenius parameters are obtained from high-level quantum chemical calculations. Although hydrogen abstraction reactions have been extensively studied in literature, <sup>27,28,38–40</sup> kinetic data for abstractions involving sulfur compounds are still scarce and only very limited attention has been given to the influence of neighboring S and C—S groups on the kinetics of a C–H–C type of hydrogen abstraction reactions.

Benchmark studies have assessed the influence of the level of theory, tunneling and hindered rotor corrections on the reaction kinetics of this reaction family. Coote<sup>41</sup> studied geometries, barriers and reaction enthalpies for hydrogen abstraction reactions involving heteroatom containing hydrocarbons and showed that high-level composite procedures were in good agreement with experimental data. Barrier heights for an elaborate set of hydrogen abstractions were studied in the work of Zheng et al.<sup>42,43</sup> In a recent study we assessed the influence of the level of theory, tunneling and 1-D hindered rotor (1-D HR) treatment for hydrogen abstractions involving hydrocarbons.<sup>40</sup> It was observed that the best agreement with experimental data for a large set of hydrogen abstractions was obtained using the CBS-QB3 method within the 1D-HR treatment of the internal

rotation about the transition state bond and corrected for tunneling effects according to the Eckart scheme.<sup>44</sup>

In this work, the effect of an  $\alpha$  S-atom or a thiocarbonyl group on the rate coefficients of hydrogen abstraction reactions is investigated. Due to their importance in combustion, pyrolysis and polymerization processes, the applicability of group additivity schemes for Arrhenius parameters is explored for this reaction family. The various steps that need consideration in order to extrapolate currently developed group additivity schemes to reactions involving hetero-elements are discussed. Arrhenius parameters for a set of 102 reactions are calculated using the CBS-QB3 composite method corrected for the 1-D hindered rotation about the transitional bond. Tunneling contributions were calculated according to the Eckart scheme. 44 46 group additivity values are determined both for activation energies and pre-exponential factors. Eight corrections accounting for resonance in the transition state were determined by regression of group additively modeled Arrhenius parameters to kinetic data calculated for a set of 32 reactions. The accuracy of the group additivity method is assessed by comparison of CBS-QB3 data with group additively modeled data for a test set containing 30 additional reactions.

## 2 Computational methods

#### 2.1 Rate coefficients

The rate coefficients presented in this work were calculated using classical transition state theory:

$$k_{\infty}(T) = \kappa_{\text{Eckart}}(T) \frac{k_{\text{B}}T}{h} \frac{q_{\frac{1}{\tau}}}{q_{\text{A}}q_{\text{B}}} e^{-\frac{\Delta E(0 \text{ K})}{RT}}$$
(1)

In eqn (1) q represents the total partition function per unit volume,  $\Delta E(0 \text{ K})$  the electronic zero-point corrected reaction barrier and  $\kappa_{Eckart}(T)$  the Eckart transmission coefficient accounting for quantum mechanical effects. The electronic barrier at 0 K is determined with the CBS-QB3 complete basis set method of Montgomery et al. 45 which is implemented in the Gaussian 03 computational package. 46 Partition functions q are calculated at the B3LYP/6-311G(2d,d,p) level using a default scaling factor of 0.99. B3LYP geometries of all species considered in this work can be found in the ESI.† The rotation about the transitional bond is treated as a one-dimensional hindered internal rotor. 47,48 In case the barrier for rotation is lower than 1 kJ mol<sup>-1</sup>, the rotation is treated as a free rotor. Arrhenius parameters ( $E_a$  and log A) were obtained by fitting to ab initio rate coefficients in the temperature range T – 100 K to T + 100 K, with T the temperature of interest. Rate coefficients for all reactions considered in this study at temperatures ranging from 300-1500 K are presented in Tables S2–S5 of ESI.†

In this study, the accuracy of the GA method is assessed by comparing *ab initio* calculated rate coefficients and rate coefficients estimated by the group additivity method. As a measure of the deviation between both values we opted to define a factor  $\rho$  according to eqn (2).

$$\begin{cases} \rho = \frac{k_{\text{AI}}}{k_{\text{GA}}} & k_{\text{AI}} > k_{\text{GA}} \\ \rho = \frac{k_{\text{GA}}}{k_{\text{AI}}} & k_{\text{GA}} > k_{\text{AI}} \end{cases}$$
 (2)

The factor  $\rho$  is a value larger than 1 and gives a proper indication of the relative deviation between both rate coefficients. Furthermore, it permits us to calculate a significant arithmetic mean value for a set of reactions,  $\langle \rho \rangle$ .

## 2.2 Group additivity method

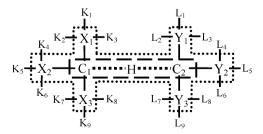
Using the group additive model, the rate coefficient can be obtained as

$$k = \kappa n_{\rm e} k_{\rm GA} = \kappa n_{\rm e} \tilde{A} e^{-\frac{E_{\rm a}}{RT}} \tag{3}$$

with  $\kappa$  the tunneling coefficient,  $n_{\rm e}$  the reaction path degeneracy (see eqn (7)),  $\tilde{A}$  the single-event pre-exponential factor and  $E_{\rm a}$  the activation energy. The group additivity method for Arrhenius parameters presented in this work is an extension of the work of Sabbe  $et~al.^{26}$  for hydrogen abstraction reactions involving hydrocarbons. By applying Benson's group additivity method for transition states, the Arrhenius parameters of a target reaction can be calculated by adding perturbations to the Arrhenius parameters of a reference reaction. The added perturbations relate to structural differences between the transition state of the target reaction and that of the reference reaction. Besides hydrogen abstraction reactions, this additivity scheme has also proven to yield accurate kinetic data for addition reactions between hydrocarbons.  $^{24,34,49}$  As the details of the method have been presented elsewhere,  $^{25,26}$  only a brief overview is given here.

Within Benson's method a group is defined as a polyvalent atom together with all of its ligands. Groups are hence characterized as  $X-(A)_i(B)_j(C)_k(D)_l$  with X the central atom surrounded by i A atoms, j B atoms, k C atoms and k D atoms. In this work distinction is made between different carbon- and sulfur-centered groups: C and S are used to indicate, respectively, a saturated carbon and a sulfur atom,  $C_d$  and  $C_t$  represent, respectively, a double and a triple bonded carbon atom,  $C_B$  and  $C_T$  indicate a carbon atom in a benzene and a thiophene ring, respectively, and CS denotes a thiocarbonyl group.

A schematic representation of a transition state for a C–H–C type of hydrogen abstraction is shown in Fig. 1. In order to extend Benson's additivity scheme to transition states for hydrogen abstraction reactions, two additional groups are introduced, located on the two carbon atoms that exchange the hydrogen atom. These two groups are indicated by the subscripts 1 and 2: 1 for the carbon atom abstracting the hydrogen atom and 2 for the carbon atom from which a hydrogen atom is abstracted. Distinction between the abstracting and



**Fig. 1** Schematic representation of the transition state for abstraction of a hydrogen atom bonded to a carbon atom by a carbon-centered radical.<sup>24</sup> The full line indicates the central atoms of the primary contributions. The dotted line indicates the central atoms of the primary and secondary contributions.

the abstracted group is needed to specify the direction of the reaction. As pointed out by Sabbe *et al.*<sup>26</sup> the activation energy of a target hydrogen abstraction reaction can be obtained from a truncated GA model, using:

$$E_{a}(T) = E_{a,ref}(T) + \sum_{i=1}^{2} \Delta GAV_{E_{a}}^{o}(C_{i}) + \Delta E_{a,res}^{o}$$
 (4)

with  $E_{a,ref}$  the activation energy of the reference reaction,  $\Delta \text{GAV}^{\text{o}}(C_i)$  the group additivity values and  $\Delta E_{\text{a.res}}^{\text{o}}$  the resonance correction factor. One of the advantages of introducing a reference reaction is that the temperature dependence of  $E_a$  is incorporated in  $E_{a,ref}$  leaving the  $\Delta GAV^{o}s$  almost temperature independent. In analogy with the work of Sabbe et al., 26 the H abstraction from methane by methyl is chosen as reference reaction. The major contributions to the Arrhenius parameters are from the two groups between which the hydrogen atom is exchanged. Contributions from X and Y groups neighboring the C-H-C reactive site, i.e. secondary contributions (see Fig. 1), were found to have a minor effect on the reaction kinetics and can generally be neglected.<sup>25</sup> Also contributions of non-nearestneighbor interactions (NNIs) were neglected in previous work since their influence on the Arrhenius parameters is small and they are only needed for reactions with severe steric hindrance.

To illustrate the applicability of a truncated GA model for hydrogen abstraction reactions involving organosulfur compounds, abstractions by methyl from the different secondary carbon atoms in butane-1-thiol were studied. This allows us to investigate the effect of a thiol group on hydrogen abstraction reactions in the  $\alpha$ -,  $\beta$ - and  $\gamma$ -position of this group. Resulting transition state geometries and CBS-QB3 barriers,  $\Delta E^{\dagger}$ , are presented in Fig. 2. For hydrogen abstraction from a carbon atom in the  $\alpha$ -,  $\beta$ - and  $\gamma$ -position of the sulfur atom, barriers of, respectively, 39.4, 46.9 and 46.7 kJ mol<sup>-1</sup> are obtained. These data illustrate that an adjacent sulfur atom lowers the activation energy for hydrogen abstraction by approximately 8 kJ mol<sup>-1</sup>. This lowering of the activation energy is limited to the neighboring C-atom. The barriers obtained for hydrogen abstraction from the carbon atoms in the  $\beta$ - and  $\gamma$ -position of the sulfur atom are in good agreement with the one obtained for hydrogen abstraction from propane, i.e. 48.3 kJ mol<sup>-1</sup>. Adjacent sulfur atoms stabilize the formed radical and transition state by the  $\alpha$ -effect, *i.e.* the sharing of the sulfur's lone electron pair with a neighboring electron deficient centre. This results in a stronger C-S bond and a decreasing C-S bond length. This is also illustrated in Fig. 2. In the transition states for hydrogen abstraction from carbon atoms in the  $\beta$ - and  $\gamma$ -position of the sulfur atom, the C-S bond length amounts to 184 pm (which is equal to the C-S bond length in butane-1-thiol), compared to a value of 180 pm in the case of hydrogen abstraction from the carbon atom in the  $\alpha$ -position of the S atom.

Similar results were also obtained for hydrogen abstraction from pentanethial (CH<sub>3</sub>CH<sub>2</sub>CH<sub>2</sub>CH<sub>2</sub>C(=S)H). CBS-QB3 barriers,  $\Delta E^{\ddagger}$ , for abstraction of a hydrogen in the  $\alpha$ -,  $\beta$ - and  $\gamma$ -position of the thiocarbonyl group by methyl amount to 24.7, 46.9 and 46.7 kJ mol<sup>-1</sup>, respectively. In analogy with thiol groups, thiocarbonyl groups only influence the abstraction reactions of hydrogen atoms in the  $\alpha$ -position. Hence, an extension of the GA model for C–H–C type hydrogen abstraction reactions

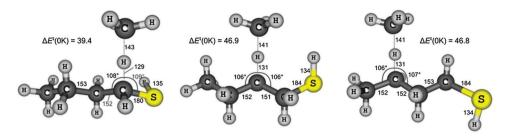


Fig. 2 B3LYP/6-311G(2d,d,p) transition state geometries for hydrogen abstractions from butane-1-thiol by methyl. Transition states for abstraction from the carbon atom in  $\alpha$ ,  $\beta$  and  $\gamma$  positions of the thiol group are shown. CBS-QB3 energy barriers  $\Delta E^{\dagger}(0 \text{ K})$  are indicated in kJ mol<sup>-1</sup>.

from hydrocarbons to organosulfur compounds only requires additional additivity values for hydrogen abstractions of carbon atoms having adjacent thiol and thiocarbonyl groups. In Section 3.3.2, the limited influence of secondary contributions and NNIs on the Arrhenius parameters will be further illustrated.

 $\Delta GAV_{E}^{o}(C_{1})$  is determined as the difference between the activation energy of the hydrogen abstraction by a given radical from methane and the activation energy of the reference reaction, i.e. the hydrogen abstraction by methyl from methane.  $\Delta GAV^{o}(C_1)$ hence accounts for the influence of resonance and hyperconjugation resulting from groups centered on  $C_1$ . Similarly,  $\Delta GAV^o(C_2)$ includes the influence of resonance and hyperconjugation due to groups centered on  $C_2$ . Therefore, the term  $\Delta E_{a,res}^o$  in eqn (4) is a correction term that accounts for additional resonance and hyperconjugative stabilization in the transition state due to the simultaneous presence of ligands on the  $C_1$  and  $C_2$  groups. To capture these cross resonance and/or hyperconjugative stabilization effects in the transition state, Sabbe et al. 26 have introduced 4 corrections that allow us to account for every occurrence of a  $\pi$ = $-\pi$ =,  $\pi$ = $-\pi$ =,  $\pi$ = $-\pi$ =,  $\pi$ - $\sigma$ <sub> $\beta C$ -H</sub> and  $\sigma_{\beta C-H}$ - $\sigma_{\beta C-H}$  interaction in the transition state for hydrogen transfer involving hydrocarbons. In this work, additional corrections are presented for cross-interactions involving  $\alpha$ -sulfur atoms and thiocarbonyl groups.

The need for resonance correction terms is illustrated with an example, *i.e.* the hydrogen abstraction reaction from the C atom in methanethiol (CH<sub>3</sub>SH) by the methylenethiol radical ( $C^{\bullet}$ H<sub>2</sub>SH) (R–I).

$$C^{\bullet}H_2SH + CH_3SH \rightarrow CH_3SH + C^{\bullet}H_2SH$$
 (R-I)  
 $C^{\bullet}H_3 + CH_4 \rightarrow CH_4 + C^{\bullet}H_3$  (R-II)  
 $C^{\bullet}H_2SH + CH_4 \rightarrow C^{\bullet}H_3 + CH_3SH$  (R-III)  
 $C^{\bullet}H_3 + CH_3SH \rightarrow CH_4 + C^{\bullet}H_2SH$  (R-IV)

The two  $\Delta GAV^o$ s required to estimate the Arrhenius parameters for this reaction are  $\Delta GAV^o(C_1-(S)(H)_2)$  and  $\Delta GAV^o(C_2-(S)(H)_2)$ . These two  $\Delta GAV^o$ s account for the influence of a sulfur ligand on the  $C_1$  and  $C_2$  groups, respectively. The  $\Delta GAV^o(C_1-(S)(H)_2)$  values are equal to the difference between the Arrhenius parameters obtained for the hydrogen abstraction from methane by  $C^\bullet H_2SH$  ((R–III)) and those of the reference reaction (R–II). Similarly, the  $\Delta GAV^o(C_2-(S)(H)_2)$  values are equal to the difference between the Arrhenius parameters of reaction (R–IV), which is the reverse of (R–III), and those of the reference reaction (R–II).

The spin density plots for the transition states of the reference reaction (R-II), reactions (R-III), (R-IV) and (R-I) shown in Fig. 3, illustrate the presence of resonance stabilization. In the transition state of the reference reaction (R-II), the spin is mainly located on the two carbon atoms that exchange the hydrogen atom. For the transition state of (R-III) and (R-IV) it is observed that the Mulliken atomic spin density on the sulfur atom amounts to 0.08. Since the spin delocalization is limited to the neighboring S-atom, this resonance effect on the Arrhenius parameters is captured within the ΔGAVos. In the transition state of (R-I), spin delocalization indicates that both sulfur atoms are involved in delocalization of the unpaired electron in the transition state. Clearly, the spin density is distributed over the two carbon atoms exchanging the hydrogen atom and their neighboring S atoms. The electron delocalization in the transition state can be represented by the following resonance structures:

This electron delocalization effect cannot be captured within the  $\Delta GAV^{o}s$ , as it originates from cross-interactions caused by the simultaneous presence of a sulfur ligand on the  $C_1$  and  $C_2$  groups.

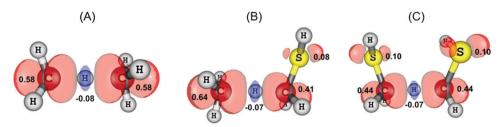


Fig. 3 Spin density plots and Mulliken atomic spin densities for the transition state of (A) hydrogen abstraction by methyl from methane (R–II), (B) hydrogen abstraction by methyl from methanethiol (R–III) and (R–IV), and (C) hydrogen abstraction by the methylenethiol radical from methanethiol (R–I) (B3LYP/6-311G(2d,d,p), contour value = 0.005).

Therefore, a correction factor  $\Delta E_{a,res}^{o}$  needs to be added to eqn (4) in order to account for the additional stabilization due to the simultaneous presence of resonance in the abstracting and the formed radical.

As shown by Sabbe *et al.*,  $^{26}$  a relationship similar to eqn (4) can be used to model the single-event pre-exponential factor  $\log \tilde{A}$  of a target reaction:

$$\log \tilde{A}(T) = \log \tilde{A}_{\text{ref}}(T) + \sum_{i=1}^{2} \Delta \text{GAV}_{\log \tilde{A}}^{\text{o}}(C_{i}) + \Delta \log \tilde{A}_{\text{res}}^{\text{o}}$$
 (5)

Alog  $\tilde{A}_{res}^{o}$  in eqn (5) accounts for the influence of cross-interactions between resonance structures on  $C_1$  and  $C_2$ . The pre-exponential factor A is then obtained by adding the number of single events,  $n_e$ , to the single-event pre-exponential factor  $\tilde{A}$  obtained from the GA method:

$$\log A = \log \tilde{A} + \log n_{\rm e} \tag{6}$$

 $n_{\rm e}$  is analogous to the reaction path degeneracy and is given by the formula:<sup>50</sup>

$$n_{\rm e} = \frac{n_{\rm opt, \ddagger}}{n_{\rm opt, A} n_{\rm opt, B}} \frac{\sigma_{\rm A} \sigma_{\rm B}}{\sigma_{\ddagger}} \tag{7}$$

In eqn (7)  $\sigma$  represents the total symmetry number of the molecule and  $n_{\rm opt}$  a correction factor accounting for the mixing of optically active species. In analogy with the single-event pre-exponential factor  $\tilde{A}$ , single-event standard reaction entropies  $\Delta_{\rm r}\tilde{S}^{\circ}$  and single-event rate coefficients  $\tilde{k}$  are also used in this work.

# 2.3 Symmetry numbers

The total symmetry number of a molecule is equal to:

$$\sigma = \sigma_{\text{ext}} \prod_{i} \sigma_{\text{int},i} \tag{8}$$

with  $\sigma_{\rm ext}$  and  $\sigma_{\rm int,i}$  the external and internal symmetry numbers. External symmetry numbers were obtained from the *Gaussian 03* program. In case the reported experimental external symmetry number<sup>51</sup> deviates from the one calculated by *Gaussian 03* (see Table S8 in ESI†), the experimental symmetry number was used to calculate the partition function. The internal symmetry number accounts for the symmetry of internal rotations. Methylene ( $-C^{\bullet}H_2$ ) and *i*-propylene ( $-C^{\bullet}(CH_3)_2$ ) rotating tops were assigned a symmetry number of 2, in line with previous work on hydrocarbons.<sup>26</sup>

To account for nonsymmetrical torsion profiles, the various distinguishable structures can be calculated and their Boltzmann averaged contributions summed in order to obtain the total partition function. To avoid calculations for the various structures, the following approach was used: the higher energy conformers are neglected while for the energetically equivalent rotational minima the harmonic oscillator partition function of one of them is multiplied with a correction factor  $n_{\rm conf}$ , which accounts for the mixing of the equivalent structures. This is equivalent to dividing the total symmetry number in eqn (8) by a factor  $n_{\rm conf}$ . For example, dihydrogen disulfide  $H_2S_2$  has an external twofold axis while internal rotation around the S–S bond presents two distinct minima which are

each other's mirror image, having the S–H bonds nearly at right angles. To account for the two equivalent minima in  $H_2S_2$ , Ercolani *et al.*<sup>52</sup> proposed use of an apparent symmetry number of 1, instead of 2.

In analogy with previous work on hydrocarbons,  $n_{\rm conf}$  is not included in the  $\Delta \rm GAV^o s$ . <sup>26</sup> Users of the GA method can opt to include these effects in the calculation of the pre-exponential factor by using an apparent symmetry number ( $\sigma_{\rm app} = \sigma/n_{\rm conf}$ ) in eqn (7), rather than the symmetry number defined by eqn (8).

## 2.4 Tunneling

It has been shown for hydrogen abstractions that, especially at lower temperatures, tunneling corrections have a profound effect on the calculated rate coefficients and thereby influence the Arrhenius parameters.<sup>29</sup> Tunneling corrections are mainly temperature dependent and can differ significantly for the different reactions within a reaction family. Therefore, inclusion of the tunneling corrections in the  $\Delta GAV^{o}s$  would lead to temperature dependent  $\Delta GAV^{o}s$ . A group additivity model hence benefits from separating tunneling contributions from the calculated Arrhenius parameters. Alternatively, tunneling can be modeled explicitly using correlations with other known properties of the reaction as exemplified in the reaction class transition state theory of Truong et al. 30,32,33 In the reaction class transition state theory, tunneling corrections for hydrogen abstractions are modeled by inclusion of a temperature dependent tunneling factor, which is taken as the ratio of the tunneling coefficients for a target reaction and the reference reaction.<sup>30</sup>

In this work, the Eckart method is used to determine the tunneling contributions. This method requires information concerning the imaginary frequency and both the forward and reverse barrier heights. However, those values are not accessible using the group additivity method presented in this work. Since tunneling can only occur through the net electronic barrier and as within the same reaction family imaginary frequencies and barrier heights are strongly related, the activation energy of the exothermic reaction can be considered as one of the main factors determining the tunneling contribution. For hydrogen abstraction reactions of the C–H–C type, Sabbe *et al.*<sup>26</sup> have shown that tunneling contributions can be reproduced within a mean factor of deviation of 1.15 using a fourth order polynomial with temperature dependent coefficients:

$$\kappa(T) = 1 + \left(\frac{162}{T}\right)^3 E_{\text{a,exo}} + 2.71 \times 10^{-6} \exp\left(-\frac{T - 300}{26}\right) E_{\text{a,exo}}^4$$
(9)

with  $E_{\rm a,exo}$  the activation energy for the exothermic reaction in kJ mol<sup>-1</sup>. The parameters in eqn (9) were obtained by fitting to tunneling coefficients for 55 reactions.<sup>26</sup> In Section 3.3.4 of this work the applicability of eqn (9) for the reactions studied in this work will be illustrated. Eckart tunneling coefficients for all reactions considered in this work at temperatures ranging from 300–1500 K are given in Table S7 of the ESI.†

## 3 Results and discussion

#### 3.1 Rate coefficients and Arrhenius parameters

Tunneling coefficients, Arrhenius parameters and rate coefficients at 300 K for 24 hydrogen abstraction reactions by methyl are shown in Table 1. From the 24 reactions presented in Table 1 two sets of 23  $\Delta GAV^{o}s$  (both for the forward and reverse reaction directions) will be obtained. In Table 2 kinetic parameters at 300 K for six sets of reactions are presented to study the effect of secondary contributions and non-nearest-neighbor interactions (NNIs) on the Arrhenius parameters. In Table 3, tunneling coefficients, Arrhenius parameters and rate coefficients at 300 K are presented for an additional set of 32 reactions from which the influence of resonance in the transition state on the Arrhenius parameters can be studied. These 32 reactions involve hydrogen abstractions between allylic, propargylic, thiocarbonylic radicals, their methyl substituted analogues, alkyl radicals and carbon-centered radicals having a sulfur-atom in the  $\alpha$ -position of the radical site. Rate coefficients in the temperature range 300-1500 K and transition state geometries for all studied reactions can be found in the ESI.†

Validating calculated data with experiment is of primary importance. However, in particular for sulfur chemistry, experimental data are scarce and for the few experiments available, rate coefficients are often obtained by fitting to simplified reaction mechanisms or were measured at such low pressures that pressure dependence can no longer be ignored. However, the few data that could be retrieved agree well with the rate coefficients reported in this work. Arthur and Lee<sup>53</sup> report a rate coefficient at 500 K for the hydrogen abstraction from dimethyl sulfide by methyl of  $4.1 \times 10 \text{ m}^3 \text{ mol}^{-1} \text{ s}^{-1}$ . This agrees within a factor of 2 with the rate coefficient calculated in this work, i.e.  $5.1 \times 10 \text{ m}^3 \text{ mol}^{-1} \text{ s}^{-1}$  (see ESI†). Ekwenchi et al.<sup>54</sup> studied hydrogen abstraction from an α-carbon atom in diethyl sulfide by ethyl and obtained a rate coefficient  $k = 7.4 \times$  $10^6 \exp(-3452/T) \text{ m}^3 \text{ mol}^{-1} \text{ s}^{-1} \text{ or } 1.3 \text{ } 10^4 \text{ m}^3 \text{ mol}^{-1} \text{ s}^{-1} \text{ at}$ 400 K. This rate coefficient is almost 3 orders of magnitude higher than for any reaction studied in this work. As the authors carefully reported their measurements, 54 we were able to reassess the reported rate coefficient and obtain  $k = 6.2 \times 10^{-2}$  $10^4 \exp(-3765/T) \text{ m}^3 \text{ mol}^{-1} \text{ s}^{-1}$  in the temperature range 383-443 K. Details of this reassessment can be found in the ESI.† This rate coefficient agrees within a factor of 5 with the calculated rate coefficients obtained for similar reactions, such as hydrogen abstraction by ethyl from a secondary  $\alpha$ -C atom in ethanethiol or ethyl vinyl sulfide (reactions (40) and (41)). Estimated rate coefficients for hydrogen abstraction reactions by methyl from diethyl sulfide are reported by Zheng et al.9 At 1000 K our rate coefficients agree within one order of magnitude with their data.

The reactions studied in Tables 1 and 2 are hydrogen abstraction reactions by the methyl and ethyl radical from a carbon atom adjacent to a sulfur atom or a thiocarbonyl group. All reactions in Tables 1 and 2 are exothermic with the exception of the two abstraction reactions from thiophene (reactions (23) and (24)). The entropy change during reaction fluctuates around 0 J  $\text{mol}^{-1}$  K<sup>-1</sup>, as both the breaking and forming bonds during reaction are the same, *i.e.* a C–H bond.

At 300 K, the rate coefficients range between  $3.7 \times 10^{-24}$  up to  $9.0 \times 10^2 \,\mathrm{m}^3 \,\mathrm{mol}^{-1} \,\mathrm{s}^{-1}$ . The lowest rate coefficient is obtained hydrogen abstraction from methane by the CH<sub>3</sub>C<sup>•</sup>(SH)C(=S)H radical (reaction (13)). The activation energy for this reaction amounts to 172 kJ mol<sup>-1</sup>, which is the highest value obtained among all reactions studied in this work. The high barrier is caused by the stability of the CH<sub>3</sub>C<sup>•</sup>(SH)C(=S)H radical, resulting from (a) hyperconjugation, (b)  $\pi$ -conjugation with the adjacent thiocarbonyl group and (c) the α-effect due to the presence of a neighboring S atom. The lowest barriers are obtained for abstraction of hydrogen in the  $\alpha$  position of a C=S group by methyl (reactions (5)–(7)) and for hydrogen abstraction from methane by the thiofen-2-yl radical (reaction (23)). Adjacent C=S groups significantly ease hydrogen abstraction, as in the resulting radical most spin will be evacuated to the sulfur atom.

At 300 K tunneling coefficients (Tables 1–3) are significant and range between 2 and 52. For hydrogen abstraction reactions by the methyl radical (Table 1), pre-exponential factors fluctuate between 10<sup>5</sup> and 10<sup>7</sup> m<sup>3</sup> mol<sup>-1</sup> s<sup>-1</sup>. This is somewhat higher than the values obtained for the reactions presented in Table 3 having a resonance stabilized transition state and for which the pre-exponential factor ranges around 10<sup>4.8</sup>. The higher pre-exponential factors obtained for hydrogen abstraction reactions involving methyl are due to the higher reaction path degeneracy.

The presented data show that the reaction enthalpy and the activation energy are strongly correlated. This can also be seen from Fig. 4, in which the activation energies for the reactions presented in Table 1 are shown as a function of the reaction enthalpy. A Blowers and Masel curve (eqn (10)) is fitted to the data:<sup>17</sup>

$$E_{\rm a} = \left(\frac{w_{\rm b} + w_{\rm f} + \Delta_{\rm r} H}{2}\right) \frac{(V_{\rm p} - (w_{\rm b} + w_{\rm f}) + \Delta_{\rm r} H)^2}{V_{\rm p}^2 - (w_{\rm b} + w_{\rm f})^2 + \Delta_{\rm r} H^2}$$
(10)

Since typical C–H bond energies range around 400 kJ mol<sup>-1</sup>, the parameter  $w_b + w_f$  was set to 800 kJ mol<sup>-1</sup>. A least-squares fit resulted in a  $V_p$  of 1114 kJ mol<sup>-1</sup>, corresponding to an intrinsic barrier  $E_a^0$  of 65.7 kJ mol<sup>-1</sup>. The Blowers and Masel model succeeds in reproducing the calculated activation energies on average within 6 kJ mol<sup>-1</sup>. However, maximum deviations can amount up to 21 kJ mol<sup>-1</sup>.

For hydrogen abstractions by the methyl radical, barriers for rotation about the transition state bond are limited to 1 kJ mol<sup>-1</sup>. Treating these rotations as free rotors significantly decreases the rate coefficients with at most a factor of 3 at 300 K up to a factor of 7 at 1500 K. For the reactions presented in Table 3 rotational barriers vary between 1 up to 13 kJ mol<sup>-1</sup>. The higher barriers for rotation are due to steric effects and are in particular observed for reactions involving thiocarbonyl compounds.

#### 3.2 Resonance interactions

The group additivity model for Arrhenius parameters of hydrogen abstraction reactions can be significantly improved by introducing correction factors that account for cross-resonance and/or hyperconjugative effects in the transition state. <sup>26</sup> To model resonance effects in the transition states of

**Table 1** Tunneling coefficients  $\kappa$  (–), standard reaction enthalpies  $\Delta_r H^\circ$  (kJ mol<sup>-1</sup>), standard reaction entropies  $\Delta_r S^\circ$  (J mol<sup>-1</sup> K<sup>-1</sup>), pre-exponential factors log A (log(m³ mol<sup>-1</sup> s<sup>-1</sup>)), activation energies  $E_a$  (kJ mol<sup>-1</sup>) and rate coefficients k (m³ mol<sup>-1</sup> s<sup>-1</sup>) at 300 K for the training set

			Forward					Reverse		
		κ	$\Delta_{ m r} H^{ m o}$	$\Delta_{\rm r} S^{ m o}$	$\log A$	$E_{\rm a}$	k	$\log A$	$E_{\rm a}$	k
(1)	$CH_3$ + $CH_4$ $\longrightarrow$ $CH_4$ + $CH_3$	49.1	0.0	0.0	6.171	69.7	$5.2 \times 10^{-5}$	6.171	69.7	$5.2 \times 10^{-5}$
(2)	CH <sub>3</sub> + —SH <del>← </del> CH <sub>4</sub> + −SH	28.5	-41.0	-0.3	5.783	48.8	$5.3\times10^{-2}$	5.800	89.8	$4.0 \times 10^{-9}$
(3)	$CH_3$ + $\nearrow$ SH $\Longrightarrow$ $CH_4$ + $\stackrel{\bullet}{\nearrow}$ SH	17.6	-46.6	1.4	5.458	41.2	$3.2\times10^{-1}$	5.384	87.8	$2.1 \times 10^{-9}$
(4)	CH₃ + → SH ← CH₄ + → SH	11.7	-51.5	0.5	5.414	33.7	3.9	5.386	85.1	$4.0 \times 10^{-9}$
(5)	CH3 + S CH4 + S	4.0	-96.7	-11.9	5.678	32.6	3.8	6.279	129.1	$2.3 \times 10^{-16}$
(6)	CH3 + S CH4 + S	2.6	-114.2	-5.4	5.747	26.1	$4.0 \times 10$	6.020	140.1	$1.0 \times 10^{-18}$
(7)	$CH_3 + S \longrightarrow CH_4 + S \longrightarrow$	1.8	-129.6	-4.1	5.501	19.5	$2.2 \times 10^2$	5.700	149.0	$9.7 \times 10^{-21}$
(8)	$CH_3$ + $\nearrow_{SH}$ $\longrightarrow$ $CH_4$ + $\cancel{>}_{SH}$	26.6	-3.2	1.5	5.980	52.6	$1.7\times10^{-2}$	5.892	55.6	$4.0\times10^{-3}$
(9)	$CH_3$ + $MS$ $\longrightarrow$ $CH_4$ + $MS$	30.3	-48.0	-2.4	6.065	63.6	$2.9\times10^{-4}$	6.185	111.5	$1.7 \times 10^{-12}$
(10)	CH₃ + ≫SH ← CH₄ + SH	8.3	-97.3	-13.2	5.555	34.9	2.4	6.236	132.1	$1.4 \times 10^{-16}$
(11)	$CH_3$ + $\nearrow$ $SH$ $\longrightarrow$ $CH_4$ + $\nearrow$ $SH$	5.5	-102.3	-0.3	5.322	28.4	1.3 × 10	5.331	130.6	$2.0 \times 10^{-17}$
(12)	CH <sub>3</sub> + S SH CH <sub>4</sub> + S SH	2.7	-140.5	-23.6	5.602	27.1	1.9 × 10	6.803	167.4	$1.1 \times 10^{-22}$
(13)	$CH_3 + S \longrightarrow CH_4 + S \longrightarrow SH$	2.0	-150.2	-15.5	5.491	22.1	8.2 × 10	6.274	172.1	$3.7 \times 10^{-24}$
(14)	CH <sub>3</sub> +	8.6	-92.8	-10.4	5.416	31.3	7.6	5.955	124.0	$1.9 \times 10^{-15}$
(15)	CH <sub>3</sub> + SH CH <sub>4</sub> + SH	5.5	-98.3	1.3	5.424	25.1	6.0 × 10	5.341	124.5	$2.4 \times 10^{-16}$
(16)	$CH_3 + HS$ $\longrightarrow$ $CH_4 + HS$	9.0	-85.4	-10.5	5.394	37.4	$6.6 \times 10^{-1}$	5.937	122.8	$3.1 \times 10^{-15}$
(17)	CH <sub>3</sub> + HS.	6.7	-86.2	-7.3	5.098	31.7	2.4	5.473	117.8	$5.7 \times 10^{-15}$
(18)	CH <sub>3</sub> + =S = CH <sub>4</sub> + HC=S	18.7	-54.6	-3.6	6.145	39.7	3.1	6.321	94.2	$1.5 \times 10^{-9}$
(19)	$CH_3 + N_S \implies CH_4 + N_S$	12.9	-56.0	-2.0	5.716	35.8	3.8	5.809	91.7	$8.4 \times 10^{-10}$
(20)	$CH_3$ + $HS {\sim} S$ $\longrightarrow$ $CH_4$ + $HS {\sim} S$	7.1	-70.5	-5.2	5.644	30.4	1.5 × 10	5.905	100.8	$1.5 \times 10^{-11}$
(21)	$CH_3' + \searrow \searrow_S \implies CH_4 + \searrow \swarrow_S$	17.7	-68.1	-1.2	5.678	37.6	2.3	5.738	105.7	$3.7 \times 10^{-12}$
(22)	CH <sub>3</sub> +	7.7	-86.4	-8.2	5.662	32.2	8.4	6.107	118.7	$2.0 \times 10^{-14}$
(23)	$CH_3$ + $S$ $\longrightarrow$ $CH_4$ + $S$	4.6	54.3	3.3	6.090	75.0	$4.7\times10^{-7}$	5.908	20.6	$9.0\times10^2$
(24)	CH <sub>3</sub> + S CH <sub>4</sub> + S	9.1	44.1	2.5	6.005	72.6	$2.0\times10^{-6}$	5.867	28.4	$7.1 \times 10$

hydrogen abstraction reactions involving hydrocarbons, four resonance corrections were introduced. These four corrections account for the stabilization in the transition state due to the simultaneous presence of hyperconjugating and  $\pi\text{-conjugating}$  groups on the  $C_1$  and  $C_2$  atoms. To describe hydrogen abstractions from thiols, sulfides and thiocarbonyl compounds, additional corrections need to be introduced accounting for cross-interactions involving S- and CS-ligands.

To determine the resonance corrections needed to model hydrogen abstraction reactions from organosulfur compounds,

Arrhenius parameters and rate coefficients were gathered for the 32 reactions presented in Table 3. These reactions allow us to study the resonance stabilization caused by (a) cross-interactions of a sulfur ligand on the  $C_1$  atom with hyperconjugating C–H bonds,  $\pi$ -sulfur atoms or  $\pi$ -conjugating systems on the  $C_2$  atom (reactions (42)–(59)) and (b) cross-interactions of a thiocarbonyl group on the  $C_1$  atom with hyperconjugating C–H bonds,  $\alpha$ -sulfur atoms or  $\pi$ -conjugating systems on the  $C_2$  atom (reactions (60)–(73)). Besides the 4 corrections previously introduced for hydrogen abstractions between hydrocarbons,

**Table 2** Tunneling coefficients  $\kappa$  (-), standard reaction enthalpies  $\Delta_r H^\circ$  (kJ mol<sup>-1</sup>), single-event standard reaction entropies  $\Delta_r S^\circ$  (J mol<sup>-1</sup> K<sup>-1</sup>), single-event pre-exponential factors  $\log \tilde{A}$  (log(m³ mol<sup>-1</sup> s<sup>-1</sup>)), activation energies  $E_a$  (kJ mol<sup>-1</sup>) and single-event rate coefficients  $\tilde{k}$  (m³ mol<sup>-1</sup> s<sup>-1</sup>) at 300 K for the 21 hydrogen abstraction reactions from which the influence of secondary contributions and non-nearest-neighbor interactions is studied

			Forward	i		Reverse				
		$\kappa$	$\Delta_{\rm r} H^{\rm o}$	$\Delta_{\rm r} \tilde{\mathcal{S}}^{\rm o}$	$\log ilde{A}$	$E_{\rm a}$	$\tilde{k}$	$\log \tilde{A}$	$E_{\rm a}$	$\tilde{k}$
	Y-group									
(3)	CH <sub>3</sub> + HS CH <sub>4</sub> + HS	17.6	-46.6	7.2	5.157	41.2	$1.6 \times 10^{-1}$	4.782	87.8	$5.2 \times 10^{-10}$
(25)	CH <sub>3</sub> + HS CH <sub>4</sub> + HS	19.2	-45.6	5.9	4.984	40.5	$1.6\times10^{-1}$	4.671	86.1	$8.7 \times 10^{-10}$
(26)	CH <sub>3</sub> + HS CH <sub>4</sub> + HS	18.4	-46.8	6.3	5.090	39.9	$2.5\times10^{-1}$	4.758	86.6	$8.4 \times 10^{-10}$
(27)	CH <sub>3</sub> + HS CH <sub>4</sub> + HS	20.0	-45.2	5.5	4.914	40.8	$1.2\times10^{-1}$	4.624	86.0	$8.6 \times 10^{-10}$
(28)	CH <sub>3</sub> + HS CH <sub>4</sub> + HS	22.0	-41.9	9.0	4.893	40.6	$1.4 \times 10^{-1}$	4.418	82.5	$2.4 \times 10^{-9}$
(8)	CH <sub>3</sub> + HS CH <sub>4</sub> + HS	26.6	-3.2	1.5	5.378	52.6	$4.3 \times 10^{-3}$	5.290	55.6	$1.0 \times 10^{-3}$
(29)	$CH_3$ + $HS^{\sim}$ $\longrightarrow$ $CH_4$ + $HS^{\sim}$	25.4	-3.0	-3.4	5.058	52.0	$2.5\times10^{-3}$	5.228	54.9	$1.1\times10^{-3}$
(30)	CH <sub>3</sub> + HS CH <sub>4</sub> + HS	27.9	-7.2	-6.5	4.706	48.2	$5.5 \times 10^{-3}$	5.030	55.3	$6.6 \times 10^{-4}$
	Z-group									
(2)	CH <sub>3</sub> + HS− ← CH <sub>4</sub> + HS−	28.5	-41.0	2.1	4.704	48.8	$4.5\times10^{-3}$	4.595	89.8	$2.5 \times 10^{-10}$
(31)	CH3 + S CH4 + S	23.3	-46.2	-0.3	4.653	46.1	$9.4\times10^{-3}$	4.666	92.3	$8.7 \times 10^{-11}$
(32)	CH <sub>3</sub> + /\s^ == CH <sub>4</sub> + /\s^	28.5	-42.0	-1.3	5.151	52.0	$3.4\times10^{-3}$	5.212	93.9	$1.9 \times 10^{-10}$
(33)	CH <sub>3</sub> + HS <sup>√</sup> S√ <del>← CH<sub>4</sub> + HS</del> <sup>√</sup> S√	29.1	-36.6	-1.8	4.677	47.6	$6.8 \times 10^{-3}$	4.768	84.2	$3.6 \times 10^{-9}$
(3)	CH <sub>3</sub> + HS CH <sub>4</sub> + HS	17.6	-46.6	7.2	5.157	41.2	$1.6\times10^{-1}$	4.782	87.8	$5.2 \times 10^{-10}$
(34)	CH3 + `S^ == CH4 + `S^	14.9	-51.9	8.2	5.108	38.5	$3.7 \times 10^{-1}$	4.677	90.4	$1.3 \times 10^{-10}$
(35)	CH3 + HS\S = CH4 + HS\S	19.4	-44.0	13.0	5.145	40.4	$2.4 \times 10^{-1}$	4.468	84.4	$1.1 \times 10^{-9}$
(36)	CH3 + /\$\s^CH4 + /\$\s^	19.1	-45.7	-4.5	5.028	41.0	$1.4 \times 10^{-1}$	5.239	86.5	$2.7 \times 10^{-9}$
(37)	CH3 + > S S CH4 + > S S	19.4	-44.6	11.5	4.985	41.0	$1.3 \times 10^{-1}$	4.387	85.6	$5.6 \times 10^{-10}$
(38)	CH3 + /S CH4 + /S	18.4	-47.8	8.7	5.513	44.0	$1.3 \times 10^{-1}$	5.054	91.8	$2.1 \times 10^{-10}$
(10)	$CH_3 + HS \longrightarrow CH_4 + HS \longrightarrow$	8.3	-97.3	-1.7	5.254	34.9	1.2	5.333	132.1	$1.7 \times 10^{-17}$
(39)	CH3 + / S CH4 + / S	7.8	-99.7	-6.1	5.292	34.5	1.4	5.600	134.1	$1.3 \times 10^{-17}$
(40) (41)	- + + +s^ = - + +s^. - + 1	29.4 25.1	-31.1 $-36.4$	-9.8 -8.8	4.256 4.141	43.5 40.5	$1.3 \times 10^{-2} \\ 2.9 \times 10^{-2}$	4.764 4.593	74.6 76.9	$1.7 \times 10^{-7} \\ 3.8 \times 10^{-8}$

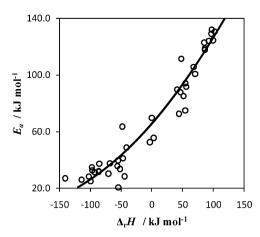
8 additional corrections are required to capture all possible cross-interactions with S- and CS-ligands. The 8 new corrections account for the cross-interaction of (a) an  $\alpha$ -sulfur atom with a  $\beta$  C–H bond ( $p_{\alpha S}$ – $\sigma_{\beta C-H}$ ), (b) an  $\alpha$ -sulfur atom with a  $\pi$ -conjugating system (both allylic, propargylic or phenylic) ( $p_{\alpha S}$ – $\pi_{C-C, \equiv}$ ), (c) an  $\alpha$ -sulfur atom with another  $\alpha$ -sulfur atom ( $p_{\alpha S}$ – $p_{\alpha S}$ ), (d) a thiocarbonyl group with a  $\beta$  C–H bond ( $\pi_{C-S}$ – $\sigma_{\beta C-H}$ ), (e) a thiocarbonyl group with a C=C group

 $(\pi_{C=S}-\pi_{C=C})$ , (f) a thiocarbonyl group with a  $C\equiv C$  group  $(\pi_{C=S}-\pi_{\equiv})$ , (g) a thiocarbonyl group with another thiocarbonyl group  $(\pi_{C=S}-\pi_{C=S})$  and (h) a thiocarbonyl group with an  $\alpha$ -sulfur atom  $(\pi_{C=S}-p_{\alpha S})$ . Spin density plots illustrating the electron delocalization in the transition state for the newly introduced resonance corrections are presented in the ESI.†

Each of the 8 introduced resonance corrections accounts for the simultaneous presence of one ligand on the C<sub>1</sub> atom with

**Table 3** Tunneling coefficients  $\kappa$  (-), standard reaction enthalpies  $\Delta_r H^{\circ}$  (kJ mol<sup>-1</sup>), standard reaction entropies  $\Delta_r S^{\circ}$  (J mol<sup>-1</sup> K<sup>-1</sup>), pre-exponential factors log A (log(m³ mol<sup>-1</sup> s<sup>-1</sup>)), activation energies  $E_a$  (kJ mol<sup>-1</sup>) and rate coefficients k (m³ mol<sup>-1</sup> s<sup>-1</sup>) at 300 K for the 32 hydrogen abstraction reactions from which the effect of resonance in the transition state on the Arrhenius parameters is studied

			Forward					Reverse		
		κ	$\Delta_{ m r} H^{ m o}$	$\Delta_{\rm r} S^{\rm o}$	$\log A$	$E_{\rm a}$	k	$\log A$	$E_{\rm a}$	k
(42)	-SH + <b>▽</b> :-SH + <b>▽</b>	38.1	35.1	15.4	5.629	88.4	$6.1 \times 10^{-9}$	4.844	53.5	$1.2 \times 10^{-3}$
(43)	-SH + <b>◇</b> → -SH + <b>◇</b>	21.9	48.1	5.6	5.047	92.6	$1.7 \times 10^{-10}$	4.462	44.5	$1.1\times10^{-2}$
(44)	^SH + <b>&gt;</b> ' <del>=</del> ∴ <sub>SH</sub> + <b>&gt;</b>	35.6	29.5	17.1	5.162	78.2	$1.2\times10^{-7}$	4.285	48.8	$2.1\times10^{-3}$
(45)	^SH + ₩ → NSH + ₩	20.7	42.5	7.3	5.048	81.8	$1.2\times10^{-8}$	4.371	39.4	$6.3 \times 10^{-2}$
(46)	-SH +	44.4	19.8	13.9	5.642	78.7	$3.6 \times 10^{-7}$	4.927	59.0	$1.9 \times 10^{-4}$
(47)	^sh +	36.2	14.2	15.6	5.124	67.6	$7.8 \times 10^{-6}$	4.317	53.4	$3.5 \times 10^{-4}$
(48)		30.0	9.3	14.6	4.897	57.7	$2.0 \times 10^{-5}$	4.137	48.4	$1.4\times10^{-3}$
(49)	-SH + <b>=</b> - •SH + <b>=</b> -	51.5	17.4	1.6	5.612	75.5	$1.5 \times 10^{-6}$	5.532	58.1	$1.3 \times 10^{-3}$
(50)	-SH + // ⇒ -SH + //	32.3	30.0	-5.3	4.728	77.8	$4.7 \times 10^{-8}$	5.005	47.8	$1.5 \times 10^{-2}$
(51)	^sh + =-' ←- 'sh + =-	39.4	11.8	3.3	5.266	64.9	$3.4 \times 10^{-5}$	5.096	53.1	$2.6 \times 10^{-3}$
(52)	^SH + // ← ∴SH +//	26.7	24.4	-3.6	4.294	66.9	$1.1 \times 10^{-6}$	4.481	42.4	$3.1 \times 10^{-2}$
(53)	SH + =	44.7	-38.9	-11.3	5.086	55.0	$1.3 \times 10^{-3}$	5.672	93.8	$9.0 \times 10^{-10}$
(54)	—SH + -SH === -SH + —SH	49.0	0.0	0.0	4.765	61.5	$5.4 \times 10^{-5}$	4.765	61.5	$5.4 \times 10^{-5}$
(55)	-SH + ∕SH == -SH + ∕SH	38.3	5.6	-1.7	4.356	57.7	$7.4 \times 10^{-5}$	4.446	52.1	$8.6 \times 10^{-4}$
(56)	-sh + , sh → sh + ,sh	26.3	10.5	-0.8	4.251	54.1	$1.7 \times 10^{-4}$	4.296	43.7	$1.2 \times 10^{-2}$
(57)	↑SH + ↑SH →SH + ↑SH	29.5	0.0	0.0	4.018	47.4	$1.6\times10^{-3}$	4.018	47.4	$1.6\times10^{-3}$
(58)	-SH +	39.0	-13.9	-16.8	4.574	50.3	$2.4\times10^{-3}$	5.451	64.2	$6.9 \times 10^{-5}$
(59)	-SH +	30.5	-6.6	-13.9	4.473	47.3	$4.9\times10^{-3}$	5.200	54.0	$1.8\times10^{-3}$
(60)	S +	33.1	-20.6	3.8	5.364	62.6	$9.1 \times 10^{-5}$	5.163	83.1	$1.5 \times 10^{-8}$
(61)	S>> + >> <b>.</b>	20.8	-7.6	-6.0	4.932	62.1	$2.6\times10^{-5}$	4.932	69.5	$1.3 \times 10^{-6}$
(62)	S +	16.7	-1.0	-17.8	4.106	59.7	$8.2 \times 10^{-6}$	5.023	60.6	$4.7 \times 10^{-5}$
(63)	S≫ + =-' =- S≫' + =-	31.4	-38.3	-10.0	5.453	55.8	$1.6 \times 10^{-3}$	5.959	93.9	$1.2 \times 10^{-9}$
(64)	S + /	24.6	-25.7	-16.9	4.406	55.1	$1.5 \times 10^{-4}$	5.269	80.5	$4.0 \times 10^{-8}$
(65)	S>> + // → S>' + //	18.0	-16.3	-19.5	4.315	51.1	$4.5 \times 10^{-4}$	5.308	67.1	$6.9 \times 10^{-6}$
(66)	S + S + S + S + S + S + S + S + S + S +	29.4	0.0	0.0	4.847	69.5	$1.5 \times 10^{-6}$	4.847	69.5	$1.5 \times 10^{-6}$
(67)	S	20.4	-17.5	6.5	5.116	58.0	$2.0\times10^{-4}$	4.787	75.6	$8.1 \times 10^{-8}$
(68)	S + S + S + S + S	19.6	0.0	0.0	4.740	62.2	$1.5\times10^{-5}$	4.740	62.2	$1.5 \times 10^{-5}$
(69)	s + 5 + 5 + 5	15.8	-33.0	7.9	4.783	46.1	$8.2\times10^{-3}$	4.381	79.2	$5.8 \times 10^{-9}$
(70)	S + -SH = S + -SH	10.1	-55.7	-11.7	4.557	41.2	$2.3\times10^{-2}$	5.142	96.7	$1.9 \times 10^{-11}$
(71)	S + -SH	6.3	-73.1	-5.2	4.824	30.8	1.8	5.081	103.8	$6.1 \times 10^{-13}$
(72)	S>> +	4.3	-81.2	-32.3	4.512	29.7	$8.8 \times 10^{-1}$	6.172	110.7	$3.1 \times 10^{-13}$
(73)	\$≥> +	3.9	-62.3	-25.6	4.037	18.6	$2.3 \times 10$	5.349	80.7	$7.2 \times 10^{-9}$



**Fig. 4** Bell–Evans–Polanyi plot for the hydrogen abstraction reactions presented in Table 2. The full line corresponds to the Blowers and Masel model using  $w_b + w_f = 800 \text{ kJ mol}^{-1}$  and  $V_p = 1114 \text{ kJ mol}^{-1}$ .

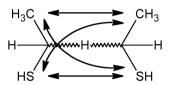


Fig. 5 Resonance interactions in the transition state of the symmetrical hydrogen abstraction reaction between ethylenethiol  $(CH_3C^{\bullet}HSH)$  and ethanethiol  $(CH_3CH_2SH)$ .

one ligand on the  $C_2$  atom, or *vice versa*. For example,  $p_{\alpha S} - p_{\alpha S}$  accounts for the interaction of one sulfur atom bonded to the  $C_1$  atom with one sulfur atom bonded to the  $C_2$  atom. The number of corrections needed to describe the additional stabilization in the transition state due to cross-effects is obtained by counting all the cross interactions between ligands of the  $C_1$  and  $C_2$  groups. For example, the transition state for the hydrogen abstraction from methanethiol by the *i*-propyl radical (reaction (58)) is stabilized by the interaction of two hyperconjugating C-H bonds on the  $C_1$  group with one  $\alpha$ -sulfur atom on the  $C_2$  group (see Fig. S7 of the ESI†). The additional transition state stabilization in reaction (58) is therefore equal to twice  $p_{\alpha S}$ - $\sigma_{\beta C}$ -H. However, for more complex reactions resonance corrections can easily be overlooked and therefore as general aid eqn (11) and (12) can be applied:

$$n(X-X) = n_{X,C_1} n_{X,C_2}$$
 (11)

$$n(X-Y) = n_{X,C_1}n_{Y,C_2} + n_{Y,C_1}n_{X,C_2}$$
 (12)

with X, Y =  $p_{\alpha S}$ ,  $\sigma_{\beta C-H}$ ,  $\pi_{C=C}$ ,  $\pi_{\equiv}$  or  $\pi_{C=S}$ . n(X-X) in eqn (11) is the number of resonance corrections needed to describe the cross-interactions caused by the simultaneous presence of the same X ligand on both the  $C_1$  and  $C_2$  atoms. n(X-Y) in eqn (12) represents the number of cross-interactions between two different ligands, X and Y, on the  $C_1$  and  $C_2$  atoms.  $n_{X,C_1}$  and  $n_{X,C_2}$  represent the number of X ligands on  $C_1$  and  $C_2$ , respectively, while  $n_{Y,C_1}$  and  $n_{Y,C_2}$  are the number of Y ligands on  $C_1$  and  $C_2$ , respectively. The use of eqn (11) and (12) is illustrated for the symmetrical hydrogen abstraction reaction by ethylenethiol (CH<sub>3</sub>C\*HSH) from ethanethiol (CH<sub>3</sub>CH<sub>2</sub>SH). Fig. 5 illustrates that the transition state of this

reaction is stabilized by three types of cross-interactions: (a) between  $\alpha$ -S atoms on both  $C_1$  and  $C_2$  ( $p_\alpha S - p_\alpha S$ ), (b) between  $\alpha$ -S atoms and a  $\beta$  C–H bond ( $p_\alpha S - \sigma_\beta C$ –H) and (c) between  $\beta$  C–H bonds on both  $C_1$  and  $C_2$  ( $\sigma_\beta C - H - \sigma_\beta C - H$ ). The number of  $p_\alpha S - p_\alpha S$  and  $\sigma_\beta C - H - \sigma_\beta C - H$  corrections can be obtained from eqn (11), while eqn (12) accounts for the number of  $p_\alpha S - \sigma_\beta C - H$  corrections required. The number of hyperconjugating C–H bonds on the  $C_1$  and  $C_2$  atoms amounts to 1 ( $n_\sigma \beta C - H, C_1 = n_\sigma \beta C - H, C_2 = 1$ ). Also the number of S ligands on both primary groups is equal to 1 ( $n_{p\alpha}S, C_1 = n_{p\alpha}S, C_2 = 1$ ). Therefore the total amount of corrections needed to describe the resonance in this transition state amounts to 2  $p_\alpha S - \sigma_\beta C - H$  corrections, 1  $p_\alpha S - p_\alpha S$  correction and 1  $\sigma_\beta C - H - \sigma_\beta C - H$  correction.

## 3.3 Group additivity model

3.3.1 Group additivity values. The data presented in Table 1 can be used to calculate  $\Delta GAV^\circ$ s for hydrogen abstraction reactions by/from carbon atoms having a sulfur or a thiocarbonyl ligand. The hydrogen abstraction from methane by methyl was chosen as the reference reaction. This ensures that the  $\Delta GAV^\circ$ s presented in this work can be combined with the ones reported in previous work for hydrogen abstraction reactions between hydrocarbons. The formula parameters at different temperatures for the reference reaction can be found in Table S1 of the ESI.†  $\Delta GAV^\circ$ s for both the pre-exponential factor and activation energy at 300 and 1000 K can be found in Table 4.

The derivation of the  $\Delta GAV^{o}s$  is straightforward. For example,  $\Delta GAV_{E_0}^o(CS_2-(H))$  at 300 K can be obtained by subtracting the  $E_a$  of the reference reaction from the value obtained for reaction (18), i.e.  $39.7-69.7 = -30.0 \text{ kJ mol}^{-1}$ . Similarly, ΔGAV<sub>log,i</sub>(C<sub>2</sub>–(S)(H)<sub>2</sub>) is obtained by subtracting the  $\log \tilde{A}$  of the reference reaction from the  $\log \tilde{A}$  obtained for reaction (18). The number of single events for the reference reaction equals 8, resulting in log  $\tilde{A}_{ref} = 6.171 - \log(8) =$ 5.267, while  $n_e$  for reaction (18) is equal to 4, leading to log  $\tilde{A} =$ 6.145 -  $\log(4) = 5.543$ . The  $\Delta GAV_{\log \tilde{A}}^{o}(CS_2-(H))$  is the difference between both values and equals 5.543 - 5.267 =+0.276. The reaction path degeneracy of 4 for reaction (18) is obtained by multiplying the number of equivalent hydrogen atoms in thioformaldehyde (=2) with a factor of two accounting for the two equivalent sites of the methyl radical which can abstract the hydrogen atom.

From Table 4 it can be seen that the  $\Delta GAV^o$ s are almost independent of temperature. The  $\Delta GAV^o_{E_a}(C_1)$ s increase on average by 3 kJ mol<sup>-1</sup> in going from 300 to 1000 K. The  $\Delta GAV^o_{E_a}(C_2)$ s change at most by 1 kJ mol<sup>-1</sup> and prove to be temperature independent. This can also be seen from Fig. 6 showing the temperature dependence of the  $C_1$  and  $C_2$  groups in the temperature range 300–1500 K. In general, the temperature dependence is small and restricted to 4 kJ mol<sup>-1</sup> for  $\Delta GAV^o_{E_a}$  and to 0.4 for  $\Delta GAV^o_{\log \tilde{A}}$ . Fig. 6 shows that the  $\Delta GAV^o$ s for the  $C_1$  groups are slightly more dependent on the temperature than those obtained for the  $C_2$  groups. The changes in  $E_a$  and log  $\tilde{A}$  for the  $C_2$  contributions are limited to 1 kJ mol<sup>-1</sup> and 0.1, respectively. A more pronounced temperature dependence is observed for the  $C_1$ –(S)( $C_1$ )( $C_1$ ) group. This different behavior is caused by a free methyl rotor in the 3-sulfanylbut-1-yn-3-yl radical,

Table 4 ΔGAVos at 300 and 1000 K for abstractions of a hydrogen atom bonded to a carbon-centered group by a carbon-centered radical  $(\Delta GAV_{log}^o \tilde{A} \text{ in } log(m^3 \text{ mol}^{-1} \text{ s}^{-1}), \Delta GAV_{E_a}^o \text{ in kJ mol}^{-1})$ 

			Λ3	- 2	$\Lambda_3$	12			
		300 K		1000 K		300 K		1000 K	
		$\log  ilde{A}$	$E_{\mathrm{a}}$	$\log \tilde{A}$	$E_{\mathrm{a}}$	$\log  ilde{A}$	$E_{\mathrm{a}}$	$\log  ilde{A}$	$E_{\rm a}$
	Reference reaction								
(1)	$C^{\bullet}H_3 + CH_4$	5.267	69.7	6.509	84.4	5.267	69.7	6.509	84.4
		$\Delta GAV^{o}(C_{1}$	)			ΔGAV°(C <sub>2</sub>	<u>.</u> )		
		300 K		1000 K		300 K		1000 K	
		$\log \tilde{A}$	$E_{\mathrm{a}}$	$\log \tilde{A}$	$E_{\rm a}$	$\log \tilde{A}$	$E_{\rm a}$	$\log \tilde{A}$	$E_{\rm a}$
	Primary contribut	tions							
(2)	$C_i$ – $(S)(H)_2$	-0.672	+20.1	-0.570	+21.1	-0.564	-20.9	-0.542	-20.8
(3)	$C_{r}(S)(C)(H)$	-0.485	+18.1	-0.247	+20.4	-0.110	-28.5	-0.053	-28.1
(4)	$C_{r}(S)(C)_{2}$	-1.086	+15.5	-0.724	+18.8	-0.155	-36.0	-0.072	-35.5
(5)	$C_{r}(\widehat{CS})(\widehat{H})_{2}$	+0.109	+59.4	+0.470	+62.9	-0.669	-37.1	-0.676	-37.3
(6)	$C_i$ -(CS)(C)(H)	-0.151	+70.5	+0.232	+74.1	-0.123	-43.6	-0.088	-43.5
(7)	$C_i$ -(CS)(C) <sub>2</sub>	-0.470	+79.3	-0.052	+83.3	-0.368	-50.2	-0.303	-49.8
(8)	$C_{i,d}$ –(S)	+0.023	-14.0	+0.405	-10.4	+0.110	-17.1	+0.139	-17.1
(9)	$C_{i,d}$ (CS)	+0.316	+41.8	+0.645	+45.0	+0.497	-6.1	+0.611	-5.3
(10)	$C_i$ – $(S)(C_d)(H)$	+0.066	+62.4	+0.350	+65.0	-0.013	-34.8	+0.063	-34.3
(11)	$C_i$ (S)( $C_d$ )(C)	-0.840	+60.9	-0.487	+64.2	-0.247	-41.3	-0.160	-40.7
(12)	$C_i$ –(S)(CS)(H)	+0.632	+97.7	+1.169	+102.7	+0.033	-42.6	+0.116	-42.0
(13)	$C_i$ – $(S)(CS)(C)$	+0.103	+102.4	+0.651	+107.5	-0.078	-47.6	+0.019	-46.9
(14)	$C_i$ (S)( $C_t$ )(H)	-0.216	+54.4	+0.061	+57.0	-0.152	-38.4	-0.094	-38.0
(15)	$C_t$ – $(S)(C_t)(C)$	-0.829	+54.8	-0.220	+61.0	-0.145	-44.6	-0.055	-44.0
(16)	$C_i$ – $(S)(C_B)(H)$	-0.234	+53.1	+0.041	+55.7	-0.476	-32.3	-0.411	-31.9
(17)	$C_i$ (S)(C <sub>B</sub> )(C)	-0.698	+48.1	-0.331	+51.6	-0.771	-38.0	-0.692	-37.5
(18)	$CS_{i}$ –(H)	+0.452	+24.5	+0.825	+28.0	+0.276	-30.0	+0.330	-29.7
(19)	$CS_{i}$ –(C)	-0.060	+22.0	+0.387	+26.3	+0.147	-33.9	+0.187	-33.8
(20)	$CS_i$ –(S)	+0.035	+31.1	+0.514	+35.7	+0.075	-39.3	+0.105	-39.4
(21)	$CS_i$ – $(C_d)$	-0.131	+36.0	+0.108	+38.2	+0.109	-32.1	+0.158	-32.0
(22)	$CS_{i}$ – $(C_{t})$	+0.238	+49.1	+0.478	+51.5	+0.093	-37.5	+0.146	-37.3
(23)	$C_{i,T}$ (S)	+0.039	-49.1	+0.424	-45.4	+0.221	+ 5.4	+0.234	+5.1
(24)	$C_{i,T}$ (Cd)	-0.003	-41.3	+0.392	-37.6	+0.135	+ 2.9	+0.175	+2.9
	Secondary contrib	outions							
(25)	$S-(C_i(H)_2)(S)$	0	0	0	0	+0.173	-5.6	+0.209	-5.3

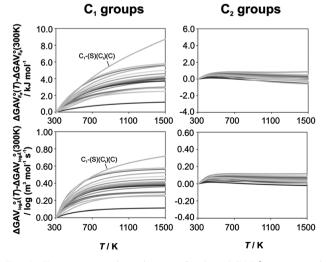


Fig. 6 Temperature dependence of the  $\Delta GAV^{o}s$ presented in Table 4.

 $HC \equiv CC^{\bullet}(SH)CH_3$ . The maximum error in the rate coefficient made by using the ΔGAV<sup>o</sup>(300 K)s at different temperatures (up to 1500 K) amounts to a factor of 3. The limited temperature dependence illustrates that the  $\Delta GAV^{o}s$  can be used over a broad temperature range without a significant loss of accuracy.

3.3.2 The influence of secondary contributions and non-nearestneighbor interactions. An elaborate study of the effect of secondary contributions and NNIs can be found in Table 2. In this table standard reaction enthalpies, single-event standard reaction entropies  $\Delta_r \tilde{S}^o$  and Arrhenius parameters at 300 K are presented for 21 hydrogen abstraction reactions. Each reaction presented in Table 2 involves the hydrogen abstraction by a carbon-centered radical from a carbon atom having a neighboring sulfur atom, as illustrated by the reaction scheme presented at the top of this table. The 21 reactions are divided into six subsets according to the primary groups involved. Hydrogen abstractions within a subset of reactions have identical C<sub>1</sub> and C<sub>2</sub> groups but differ among each other by the Y and Z ligands (see the

reaction scheme at the top of Table 2). The influence of the Y ligands can be evaluated by comparing the Arrhenius parameters obtained for reactions (25)–(30) with reactions (3) and (8). The effect of different Z ligands is studied using reactions (31)–(41). The effect of secondary contributions and NNIs on the Arrhenius parameters can be quantified by studying the differences between the Arrhenius parameters for two reactions having identical  $C_1$  and  $C_2$  groups. Besides the influence of secondary contributions and NNIs on  $E_a$  and log  $\tilde{A}$ , also deviations of the tunneling coefficient, reaction enthalpy,  $\Delta_r \tilde{S}^o$  and rate coefficient  $\tilde{k}$  were studied. The results of this study are shown in Table 5.

From Table 5 it can be seen that similar tunneling coefficients are obtained for reactions having the same C<sub>1</sub> and C<sub>2</sub> groups. Maximum deviations of the tunneling coefficients are limited to a factor of 1.25. Also for  $\Delta_r \tilde{S}^o$  and  $\Delta_r H^o$  the differences between reactions having the same C<sub>1</sub> and C<sub>2</sub> groups are limited. The average deviations amount to  $-0.4 \text{ kJ mol}^{-1} \text{ and } -1.7 \text{ J mol}^{-1} \text{ K}^{-1} \text{ for } \Delta_r H^o \text{ and } \Delta_r \tilde{S}^o$ , respectively. Maximum deviations are limited to 5 kJ mol-1 and 12 J mol<sup>-1</sup> K<sup>-1</sup>. In general, good agreement is obtained between the Arrhenius parameters obtained within the same set of reactions, resulting in the fact that the k are reproduced on average within a factor of 2.4. The mean absolute deviations of the log  $\tilde{A}$  and activation energy amount to 0.217 and 2.1 kJ mol<sup>-1</sup>. This result shows that the influence of secondary contributions and NNIs on the studied hydrogen abstraction reactions is negligible. A truncated model including only primary contributions hence succeeds in accurately predicting Arrhenius parameters for hydrogen abstraction reactions involving organosulfur compounds.

The maximum deviation of the rate coefficients at 300 K amounts to a factor of 14.5 and is obtained for reaction (33) as compared to reaction (2). The large deviation is caused by an overestimation of the reaction barrier for the reverse reaction by 5.6 kJ mol<sup>-1</sup>, i.e. the hydrogen abstraction from methane by HSSC\*H<sub>2</sub>. This overestimation of the reaction barrier is caused by a mesomeric effect: the sulfur atom in the  $\beta$ -position of the radical site helps to stabilize the radical site. This effect will mainly influence the barrier for the endothermic reaction. A similar, but smaller effect is also observed for reactions (35)–(37). For reactions (35)–(37) the stabilizing effect of the sulfur atom in the  $\beta$ -position of the radical site is less pronounced, as the C-centered radical site is also stabilized by hyperconjugation. The additional stabilization of the S-atom in the β-position of the radical site is therefore smaller and deviations are limited to approximately 2 kJ mol<sup>-1</sup>. In general, additional ligands on the carbon atom bearing the radical site will reduce the influence of an S-S bond adjacent to the radical site.

To extend the applicability of the GA scheme to abstraction reactions involving C<sup>•</sup>H<sub>2</sub>SSR type of radicals, one secondary ΔGAV<sup>o</sup> can be introduced accounting for the influence of an

S-atom in the  $\beta$ -position of the radical site, *i.e.* S-(C<sub>t</sub>(H)<sub>2</sub>)(S). The  $\Delta$ GAV°s corresponding to this secondary contribution can be found at the bottom of Table 6. The data presented in Table 5 for reaction (33) show that for the forward reaction the influence on log  $\tilde{A}$  and  $E_a$  is limited to 0.027 and 1.2 kJ mol<sup>-1</sup>, respectively. Therefore the  $\Delta$ GAV°(S-(C<sub>t</sub>(H)<sub>2</sub>)(S)) for the forward reaction can be set equal to 0. The contributions of the S-(C<sub>t</sub>(H)<sub>2</sub>)(S) group to the activation energy and log  $\tilde{A}$  for the reverse reaction amount to -5.6 kJ mol<sup>-1</sup> and +0.173 at 300 K.

The data presented in Table 5 hence illustrate that secondary effects and NNIs have a limited influence on the reaction kinetics of hydrogen abstraction reactions. For all reactions studied, the maximum deviations of  $\log \tilde{A}$  and  $E_a$  are limited to 0.67 and 6 kJ mol<sup>-1</sup>, respectively. This result is in agreement with the observations of Saeys *et al.*<sup>24</sup> on the effect of secondary contributions and NNIs on the activation energies for radical addition reactions.

3.3.3 Resonance corrections. As explained in the methodology section, the resonance corrections account for stabilizing interactions in the transition state due to the simultaneous presence of groups on  $C_1$  and  $C_2$  and that cannot be included in the group-centered  $\Delta GAV^{\circ}s$ . In Table 3 Arrhenius parameters and rate coefficients were presented for 32 reactions for which stabilizing cross-interactions in the transition state are expected. The influence of those cross-interactions on the Arrhenius parameters can be quantified by comparing the *ab initio* calculated data with the GA modeled parameters using only the  $\Delta GAV^{\circ}s$  presented in Table 4.

$$\Delta E_{\text{res}}^{\text{o}} = E_{\text{a}}(T) - \left(E_{\text{a,ref}}(T) + \sum_{i=1}^{2} \Delta \text{GAV}_{E_{\text{a}}}^{\text{o}}(C_{i})\right) \quad (13)$$

$$\Delta \log \tilde{A}_{\text{res}}^{\text{o}} = \log \tilde{A}(T) - \left(\log \tilde{A}_{\text{ref}}(T) + \sum_{i=1}^{2} \Delta \text{GAV}_{\log \tilde{A}}^{\text{o}}(C_{i})\right)$$
(14)

For example, the Arrhenius parameters for the hydrogen abstraction reaction  $CH_3SH + CH_3C^{\bullet}HCH_3 \rightarrow C_2^{\bullet}HSH + C_3H_8$  can be estimated from the data presented in Table 4 and ref. 26. The two primary groups involved in this reaction are the  $C_1$ –(C)<sub>2</sub>(H) and  $C_2$ –(S)(H)<sub>2</sub> groups. The GA estimated activation energy at 300 K hence amounts to 69.7 + 6.5 – 20.9 = 55.3 kJ mol<sup>-1</sup>. This is 5 kJ mol<sup>-1</sup> higher than the calculated value which amounts to 50.3 kJ mol<sup>-1</sup> (reaction (58)). This deviation between calculated and GA estimated activation energy is caused by resonance stabilization. For the transition state, the following resonance structures represent the electron delocalization:

These resonance structures describe the interaction of one of the lone electron pairs of the sulfur atom and two hyperconjugating C–H bonds with the partially filled orbital. As illustrated in Fig. S7

**Table 5** Effect of secondary contributions and non-nearest-neighbor interactions on the tunneling coefficients  $\kappa$ , standard reaction enthalpies  $\Delta_r H^0$  (kJ mol<sup>-1</sup>), single-event standard reaction entropies  $\Delta_r \tilde{S}^0$  (J mol<sup>-1</sup> K<sup>-1</sup>), single-event pre-exponential factors  $\tilde{A}^0$  (log(m³ mol<sup>-1</sup> s<sup>-1</sup>)), activation energies  $E_a$  (kJ mol<sup>-1</sup>) and single-event rate coefficients  $\tilde{K}$  (m³ mol<sup>-1</sup> s<sup>-1</sup>) at 300 K for the reactions presented in Table 2. The reported values are the deviations between the calculated data for a target reaction and the corresponding data obtained for the smallest possible reaction having the same  $C_1$  and  $C_2$  groups (= training reaction, subscript t). The training reactions are indicated by —

		Forward					Reverse			
		$\kappa/\kappa_{\rm t}$	$\Delta\Delta_{\rm r}H^{\rm o}$	$\Delta\Delta_r\tilde{\mathcal{S}}^o$	$\Delta \log \tilde{A}$	$\Delta E_{\mathrm{a}}$	$ ilde{k/k_{ m t}}$	$\Delta \log \tilde{A}$	$\Delta E_{\mathrm{a}}$	$\tilde{k/k_{\mathrm{t}}}$
	Y-group									
(3)	CH3 + HS CH4 + HS	_		_	_	_	_	_	_	_
(25)–(3)	$CH_3 + HS \longrightarrow CH_4 + HS \longrightarrow$	1.09	1.0	-1.3	-0.173	-0.7	0.96	-0.111	-1.7	1.66
(26)–(3)	CH <sub>3</sub> + HS CH <sub>4</sub> + HS	1.05	-0.2	-0.9	-0.067	-1.3	1.54	-0.024	-1.2	1.62
(27)–(3)	CH3 + HS CH4 + HS	1.14	1.4	-1.7	-0.243	-0.4	0.77	-0.158	-1.8	1.65
(28)–(3)	CH <sub>3</sub> + HS CH <sub>4</sub> + HS	1.25	4.7	1.8	-0.264	-0.6	0.86	-0.364	-5.3	4.53
(8)	CH3 + HS CH4 + HS	_	_	_	_	_	_	_	_	_
(29)–(8)	$CH_3$ + $HS$ $\longrightarrow$ $CH_4$ + $HS$	0.96	0.2	-4.9	-0.319	-0.6	0.57	-0.062	-0.7	1.11
(30)–(8)	CH3 + HS CH4 + HS	1.05	-4.1	-8.0	-0.671	-4.4	1.29	-0.260	-0.3	0.65
	Z-group									
(2)	CH3 + HS— CH4 + HS—	_		_	_	_	_	_	_	_
(31)–(2)	CH3 + S = CH4 + S.	0.82	-5.2	-2.4	-0.051	-2.6	2.11	0.070	2.5	0.35
(32)–(2)	CH <sub>3</sub> + /\s^ === CH <sub>4</sub> + /\s^	1.00	-0.9	-3.4	0.447	3.2	0.76	0.617	4.1	0.78
(33)–(2)	CH3 + HS/S	1.02	4.4	-3.9	-0.027	-1.2	1.53	0.173	-5.6	14.5
(3)	CH₃ + HS ← CH₄ + HS ←	_	_	_	_	_	_	_	_	_
(34)–(3)	CH3 + `S^ == CH4 + `S^	0.85	-5.3	1.1	-0.049	-2.8	2.28	-0.106	2.6	0.24
(35)–(3)	CH3 + HS S CH4 + HS S	1.10	2.7	5.8	-0.012	-0.8	1.46	-0.314	-3.4	2.11
(36)–(3)	CH3 + /S\5 CH4 + /S\5	1.09	0.9	-11.7	-0.130	-0.2	0.88	0.457	-1.3	5.17
(37)–(3)	$CH_3$ + $\searrow S_{\searrow}$ $\longrightarrow$ $CH_4$ + $\searrow S_{\searrow}$	1.11	2.0	4.3	-0.172	-0.2	0.80	-0.395	-2.2	1.08
(38)–(3)	CH3 + /S CH4 + /S	1.04	-1.2	1.6	0.355	2.8	0.78	0.271	4.0	0.40
(10)	CH3 + HS CH4 + HS	_	_	_	_	_	_	_	_	_
(39)–(10)	CH3 + //S CH4 + //S	0.93	-2.5	-4.5	0.038	-0.4	1.20	0.267	2.0	0.77
(40)	- + HS^ - + HS^.	_	_	_	_	_	_	_	_	_
(41)–(40)	- + ∕s <u>\</u> - + ∕s\	0.85	-5.3	1.1	-0.115	-3.0	2.15	-0.171	2.3	0.23
	$\begin{array}{l} \text{MAD log } A \\ \text{MAD } E_{\text{a}} \\ \langle \rho \rangle \end{array}$									0.217 2.1 2.4

of the ESI†, the spin density is delocalized on the sulfur atom and on the hydrogen atoms of the hyperconjugating C–H bonds.

The effect of transition state resonance on both Arrhenius parameters for the reactions in Table 3 is presented in Table 6. The reactions are grouped according to the different types of

cross-interactions introduced in Section 2.2. Table 6 illustrates that, on average, resonance stabilization lowers the activation energies and pre-exponential factors by 15 kJ mol<sup>-1</sup> and 0.319. Similar deviations of the Arrhenius parameters are observed for reactions (42), (46) and (49), and, hence, one single correction  $(p_{\alpha S} - \pi_{C = C/\equiv})$  can be introduced to account for the cross-interaction of an  $\alpha$ -sulfur atom on  $C_1$  with a vinyl, ethynyl or phenyl ligand on C2. The smallest effects are obtained for reactions (58) and (59), whose transition states are stabilized by the  $p_{\alpha S}$ - $\sigma_{\beta C-H}$  cross-interaction of an  $\alpha$ -sulfur atom and hyperconjugating C-H bonds. From the data obtained for reactions (58) and (59) and reactions (54)-(57), it can be seen that  $|\Delta E_{\text{a,res}}^{\text{o}}|$  increases with an increasing number of methyl ligands. This increase amounts to approximately 2 kJ mol<sup>-1</sup> for each additional methyl ligand. The largest effect on the activation energy amounts up to 34 kJ mol<sup>-1</sup> and is obtained for reaction (68), i.e. the hydrogen abstraction of propanethial (CH<sub>3</sub>CH<sub>2</sub>C(=S)H) by the 1-thioxopropan-2-vl radical (CH<sub>3</sub>C•HC(=S)H). The transition state of this reaction is stabilized both by the  $\pi_{C=S}-\pi_{C=S}$  cross-interaction of two thiocarbonyl groups and by the  $\pi_{C=S}$ - $\sigma_{\beta C-H}$  cross-interaction of an adjacent thiocarbonyl group on the C<sub>1</sub> atom with a β C–H bond on the C<sub>2</sub> atom. The data in Table 6 clearly show that resonance stabilization also influences the pre-exponential factors. Due to the occurrence of resonance in the transition state, the relative motion of the two reactants in the transition state is hampered, leading to lower pre-exponential factors. In analogy with the activation energy, correction factors are therefore presented to model  $\log \tilde{A}$ .

From a least squares regression of the 32 Arrhenius parameters presented in Table 3, the 8 supplementary corrections required to account for cross-interactions in the transition state were derived. The results of this regression are presented in Table 7. The values for corrections  $\pi_{C=C} - \pi_{C=C/\equiv}$ ,  $\pi_{\equiv}$ - $\pi_{\equiv}$ ,  $\pi_{C=C/\equiv}$ - $\sigma_{\beta C-H}$  and  $\sigma_{\beta C-H}$ - $\sigma_{\beta C-H}$  were taken from previous work. <sup>26</sup> The largest stabilizing effects are obtained for the cross-interaction of a thiocarbonyl group with another  $\pi$ -conjugating system (see Fig. S1–S3 of the ESI†). Activation energies can lower more than 20 kJ mol<sup>-1</sup> due to the crossinteraction of a thiocarbonyl group on  $C_1$  and  $C_2$ . Also on  $\log \tilde{A}$ an important influence is observed. Pre-exponential factors can decrease up to a factor of 3 due to the simultaneous presence of a thiocarbonyl group on  $C_1$  and  $C_2$ . The smallest correction factors are those describing the cross-interaction of a hyperconjugating C-H bond with an α-sulfur atom  $(p_{\alpha S} - \sigma_{\beta C-H})$  or a thiocarbonyl group  $(\pi_{C=S} - \sigma_{\beta C-H})$ . In particular, the contribution of  $p_{\alpha S} - \sigma_{\beta C-H}$  to log  $\tilde{A}$  is close to 0 and can be neglected. Its contribution to the activation energy amounts to 2 kJ mol<sup>-1</sup> per interaction and can hence still be important, especially in cases where multiple corrections are needed to describe the occurring resonance. The data in Table 7 further illustrate that the correction factors are almost temperature independent. The deviations between the corrections obtained at 300 K and 1000 K amount to at most 0.6 kJ mol<sup>-1</sup> and 0.07 for  $E_a$  and  $\log \tilde{A}$ , respectively.

In Table 6 it is shown that by using the corrections presented in Table 7, the activation energies and pre-exponential factors can be reproduced within 0.9 kJ mol<sup>-1</sup> and 0.099, respectively. The application of the resonance correction method is illustrated

for one reaction, *i.e.* the hydrogen abstraction reaction by the propargyl radical from 2-propene-1-thiol (reaction (53)):  $HC \equiv C-CH^{\bullet}_2 + H_2C \equiv CHCH_2SH \rightarrow HC \equiv C-CH_3 + H_2C \equiv CHC^{\bullet}HSH$ . The transition state of this reaction is presented in Fig. 7. In this figure it can be seen that the transition state is stabilized by the cross-interaction of (a) an ethynyl ligand on  $C_1$  with an  $\alpha$ -S atom on  $C_2$  and (b) an ethynyl ligand on  $C_1$  with an ethenyl ligand on  $C_2$ . Using the presented group additivity model the activation energy and pre-exponential factor of reaction (53) are hence calculated as:

$$\begin{split} \textit{E}_{a}(300 \text{ K}) &= \textit{E}_{a,ref}(300 \text{ K}) + \Delta GAV_{\textit{E}_{a}}^{o}(C_{1} \!\!-\!\! (C_{t})(H)_{2}) \\ &+ \Delta GAV_{\textit{E}_{a}}^{o}(C_{2} \!\!-\!\! (S)(C_{d})(H)) \\ &+ \pi_{C} \!\!=\! c \!\!-\! \pi_{C} \!\!=\! c/ \!\!\equiv + p_{\alpha S} \!\!-\! \pi_{C} \!\!=\! c/ \!\!\equiv \\ &= 69.7 + 34.6 - 34.8 - 9.8 - 8.6 \\ &= 51.1 \text{ kJ mol}^{-1} \end{split}$$

$$\begin{split} \log \mathit{A}(300 \text{ K}) &= \log \tilde{\mathit{A}}_{ref} (300 \text{ K}) + \Delta GAV^{o}_{\log \tilde{\mathit{A}}} (C_1 - (C_1)(H)_2) \\ &+ \Delta GAV^{o}_{\log \tilde{\mathit{A}}} (C_2 - (S)(C_d)(H)) \\ &+ \pi_{C = C} - \pi_{C = C/\equiv} + p_{\alpha S} - \pi_{C = C/\equiv} + \log(2) \\ &= 5.267 - 0.083 - 0.013 - 0.180 - 0.206 \\ &+ 0.301 = 5.086 \end{split}$$

These values correspond well to the *ab initio* values of 55.0 kJ mol<sup>-1</sup> and 5.086 for  $E_a$  and log A, respectively.

**3.3.4 Tunneling.** By using eqn (9) the Eckart transmission coefficients for all hydrogen abstraction reactions presented in Tables 1-3 are reproduced on average within 10%. The maximum deviation amounts to a factor of 2.7 and is obtained for reaction (62), i.e. the hydrogen abstraction by 3-methylbut-1en-3yl from ethanethial. In Fig. 8, a parity plot is shown in which the tunneling coefficients obtained with eqn (9) are presented versus those calculated using the Eckart scheme at 300 K and tunneling coefficients for all reactions are presented in Tables 1-3. At 300 K the Eckart tunneling coefficients are reproduced on average within a factor of 1.5. 90% of the tunneling coefficients are reproduced within a factor of 2. The agreement between modeled and calculated tunneling coefficients increases with increasing temperatures. At 1000 K the average deviation amounts to 3%, with a maximum deviation of 10%.

## 3.4 Validation

The presented  $\Delta GAV^{\circ}s$  are validated using a test set of *ab initio* data for 30 reactions. Arrhenius parameters and rate coefficients for the test set in the temperature range 300-1500 K can be found in the ESI.† In Table 8 the deviations of the transmission coefficients, pre-exponential factor, activation energy and rate coefficients between the *ab initio* calculated and GA modeled values are presented at 300 K. The MADs of  $\log A$  and  $E_a$  amount to 0.132 and 2.5 kJ mol<sup>-1</sup>, respectively. The average deviation of the calculated rate coefficients amounts to a factor 2.4, indicating that the presented GA model reproduces the calculated rate

**Table 6** Effect of transition state cross-interaction on the activation energy and pre-exponential factor at 300 K for the reactions in Table 3, according to eqn (13) and (14), and remaining deviations between calculated and GA modeled data after correcting for resonance stabilization

		Resonance effect		Remaining deviation		
		$\Delta \log  ilde{A}_{ m res}$	$\Delta E_{ m a,res}$	$\Delta \log A$	$\Delta E_{ m a}$	
	1. S					
(42)	-SH + <b>&gt;</b>	-0.250	-9.5	-0.044	-0.9	
(43)	-SH + <b>⋄</b> → -SH + <b>⋄</b>	-0.314	-11.0	-0.113	-0.4	
(44)	^sh + ₩ == ∴sh + ₩	-0.394	-12.2	-0.126	-0.3	
(45)	^sH + ₩ = ∴sH + ₩	0.011	-14.2	0.322	0.1	
(46)	-SH +	-0.218	-10.6	-0.012	-2.0	
(47)	^sH +	-0.412	-14.2	-0.145	-2.2	
(48)		-0.594	-16.5	-0.266	-1.1	
(49)	-SH + =SH + =-	-0.088	-7.9	0.119	0.7	
(50)	-SH + / → -SH + /	-0.148	-10.3	0.053	0.4	
(51)	^sh + =-' <del></del> ∴ <sub>sh</sub> + =-	-0.109	-10.9	0.159	1.1	
(52)	^sH + / → ∴sH + / ^	-0.257	-13.6	0.054	0.7	
(53)		-0.385	-14.5	0.001	3.9	
	2. SS					
54)	-sh + -sh ← -sh + -sh	-0.346	-7.4	0.020	-0.4	
55)	-SH + ∕SH ←SH +∕SH	-0.340	-9.2	0.020	-0.1	
56)	-sh + ∴sh ÷sh	-0.446	-10.1	-0.091	1.0	
57)	↑SH + ↑SH →SH	-0.354	-11.9	0.051	-0.5	
	3. Swhw					
(58)	-SH + ∴ == :-SH + ∧	-0.058	-5.0	-0.068	-0.9	
(59)	-sH + . ← -sH + .	-0.056	-5.7	-0.072	0.4	
	4. S WHW					
(60)	s>> + >> · → · >> · →	-0.411	-19.2	-0.133	-0.8	
(61)	S + ₩ ← S + ₩	-0.324	-25.3	0.039	-1.1	
(62)	S → + ✓ ← S → + ✓	-0.355	-28.3	0.094	1.8	
	5. S WHW					
(63)	\$ + ≡ • • • • + ≡ •	-0.141	-11.4	0.043	-0.3	
(64)	S → +	-0.365	-16.8	-0.096	0.1	
(65)	S>> + // → S>· + //	-0.302	-22.6	0.053	0.2	
	6. S WHW S					
(66)	s>> + s>> == s>> + s>>	-0.638	-22.6	-0.218	-0.7	
. /	S → + S → S → + S →					

Table 6 (continued)

		Resonance effect		Remaining dev	iation
		$\Delta \log \tilde{A}_{ m res}$	$\Delta E_{ m a,res}$	$\Delta \log A$	$\Delta E_{ m a}$
(68)	S>\hat{\sigma} + S\hat{\hat{\hat{\hat{\hat{\hat{\hat{	-0.556	-34.3	0.085	-0.4
(69)	S + S + S + S	-0.526	-32.8	0.066	0.8
	7. S WHW S				
(70)	S + -SH	-0.449	-11.5	-0.097	1.0
(71)	S + -SH = S + -SH	-0.251	-15.5	0.097	-1.0
	8. S HW				
(72)	s>> + <b>:</b> → s>· + −	-0.300	-7.6	-0.215	-1.8
(73)	° +	-0.387	-18.3	-0.130	-0.8
	MAD	0.319	15.3	0.099	0.9

coefficients accurately. The agreement between *ab initio* and group additively estimated rate coefficients improves with increasing temperature and at 1000 K the rate coefficients are reproduced within a factor of 1.4. At 1000 K the largest deviation of the rate coefficients is limited to a factor of 3.

Table 8 (third column) also shows the ratio of the estimated transmission coefficient (using eqn (9)) and calculated Eckart transmission coefficient ( $\kappa/\kappa_{AI}$ ). It is seen that the transmission coefficients are reproduced accurately. The average deviation between the estimated and calculated  $\kappa$  amounts to a factor of 1.4 at 300 K. The maximum deviation is limited to a factor of 2.8 and is obtained for reaction (85). The data in Table 8 further show that good agreement is obtained between the ab initio calculated kinetic parameters and the ones obtained by using the group additivity model. The largest deviation of log A is less than 0.5 while all activation energies are reproduced within 10 kJ mol<sup>-1</sup>. The largest deviations of  $E_a$  are obtained for hydrogen abstraction reactions by radicals that are stabilized by resonance. In these cases, special attention needs to be given to the thermochemistry of the reaction. For example, reaction (75) leads to the formation of a 3-sulfanyl-1-en-3-yl radical:

The  $\Delta_f H^o$  of this radical is obtained by calculating the  $\Delta_f H^o$ s for the different resonance structures and then selecting the lowest value obtained. Structures are GAVs presented in literature, structures the lowest  $\Delta_f H^o$  is obtained for  $CH_2$ — $CHC^{\bullet}HSH$  which is 11.9 kJ mol<sup>-1</sup> lower than the one obtained for  $C^{\bullet}H_2CH$ —CHSH. The  $\Delta GAV^o(C_1-(C_d)(H)_2)$  contribution used to estimate the activation energy for reaction (75) is obtained from a hydrogen abstraction by an allylic radical. It describes the enthalpy change between the  $C^{\bullet}-(C_d)(H)_2$  group in the reactant and the  $C^{\bullet}-(C_d)(H)_2$  group in the transition state. Hence,  $\Delta GAV^o(C_1-(C_d)(H)_2)$  describes the enthalpy change going from  $C^{\bullet}H_2CH$ —CHSH to the transition state. However, as the  $C^{\bullet}H_2CH$ —CHSH resonance structure is not the most stable structure, an additional

contribution needs to be added, accounting for the enthalpy difference between CH<sub>2</sub>=CHC•HSH and C•H<sub>2</sub>CH=CHSH. By simply using ΔGAV°(C<sub>1</sub>–(C<sub>d</sub>)(H)<sub>2</sub>), the GA model underestimates the barrier for reaction (75) by 9.5 kJ mol<sup>-1</sup>, resulting in an overestimation of the rate coefficient at 300 K by a factor of 150. A correction for the enthalpy difference between the two resonance structures allows us to reproduce the barrier within 2.4 kJ mol<sup>-1</sup> and the rate coefficients within a factor of 1.5 (see bracketed values in Table 8 for reaction (75)). Problems of this nature can be avoided by enforcing thermodynamic consistency in the GA model. In this case, the Arrhenius parameters for the exothermic reaction are estimated using the GA scheme, while those for the endothermic reactions are subsequently obtained from thermodynamic consistency.

The reactions presented in Table 8 can be divided into five groups. The first group of reactions (reactions (74)–(76)) are hydrogen abstraction reactions having a sulfur atom in the β- or γ-position of the reactive center. For these three reactions the ΔGAV°s derived for hydrocarbons by Sabbe et al.26 can be used. From Table 8 it is seen that using these ΔGAVos the rate coefficients can be reproduced accurately, provided that thermodynamic consistency is enforced on reaction (75). The second group of reactions are hydrogen abstraction reactions by ethyl (reactions (40) and (77)–(80)). For these five reactions the GA model succeeds in reproducing all the rate coefficients within a factor of 4. The maximum deviations of  $\log A$  and  $E_a$ are small and are restricted to 0.3 and 3 kJ mol<sup>-1</sup>, respectively. For reactions (81)–(84), i.e. hydrogen abstraction reactions from dimethyl disulfide, larger deviations between calculated and GA data are observed. The barriers are on average reproduced within 2 kJ mol<sup>-1</sup>, resulting in rate coefficients which are reproduced within a factor of 1.3 to 2.5. In case no additional correction for secondary effects in methyl disulfides was introduced, the reverse barriers would have been systematically overestimated by on average 5 kJ mol<sup>-1</sup> leading to an underestimation of the rate coefficients for the reverse reactions by almost a factor of 10 at 300 K. The fourth group of reactions, i.e. reactions (85)-(91), are hydrogen abstraction

**Table 7** Correction factor to account for additional resonance and hyperconjugative stabilization in the transition state at 300, 600 and 1000 K ( $E_a$  in kJ mol<sup>-1</sup>). Italic values were taken from the work of Sabbe *et al.*<sup>26</sup>

			300 K		600 K		1000 K		Average	
	Correction	Corresponding structure	$\log  ilde{A}$	$E_{\rm a}$						
(1)	$\pi_{C\!=\!-C}\!\!-\!\!\pi_{C\!=\!-C/\!\equiv}$	H~	-0.180	-9.8	-0.202	-10.0	-0.212	-10.1	-0.198	-10.0
(2)	$\pi_{\equiv}$ - $\pi_{\equiv}$		-0.067	-6.2	-0.003	-5.7	0.008	-5.5	-0.021	-5.8
(3)	$\pi_{C =\!\!\!\!- C/\equiv -\sigma_{\beta C -\!\!\!\!- H}}$		-0.061	-3.4	-0.052	-3.3	-0.053	-3.4	-0.055	-3.4
(4)	$\sigma_{\beta C-H}\!\!-\!\!\sigma_{\beta C-H}$	S	-0.049	-0.3	-0.050	-0.3	-0.051	-0.3	-0.050	-0.3
(5)	$p_{\alpha S}\!\!-\!\!\pi_{C}\!\!=\!\!_{C/}\equiv$	SH_	-0.206	-8.6	-0.207	-8.6	-0.217	-8.7	-0.210	-8.6
(6)	$p_{\alpha S}\!\!-\!\!p_{\alpha S}$	S <sub>wHw</sub> S	-0.366	-7.1	-0.299	-6.6	-0.293	-6.5	-0.319	-6.7
(7)	$p_{\alpha S}\!\!-\!\!\sigma_{\beta C\!-\!H}$	s_mHm	0.005	-2.0	0.006	-2.0	0.005	-2.0	0.005	-2.0
(8)	$\pi_{C = S} - \pi_{C} = C$	S/WHW/	-0.278	-18.4	-0.292	-18.6	-0.306	-18.8	-0.292	-18.6
(9)	$\pi_{C\!=\!S^{\!-}}\!\pi_{\equiv}$	S/WHW/	-0.184	-11.1	-0.181	-11.1	-0.188	-11.2	-0.184	-11.1
(10)	$\pi_{C = S} - \pi_{C = S}$	S/WHW/S	-0.421	-21.9	-0.370	-21.6	-0.374	-21.6	-0.388	-21.7
(11)	$\pi_{C = S} \text{-} p_{\alpha S}$	S/~~H~~	-0.352	-12.5	-0.400	-12.9	-0.417	-13.1	-0.390	-12.8
(12)	$\pi_{C =\!\!\!\!- S}\!\!\!-\!\!\!\sigma_{\beta C -\!H}$	s/whw/	-0.085	-5.8	-0.099	-6.0	-0.108	-6.1	-0.097	-6.0

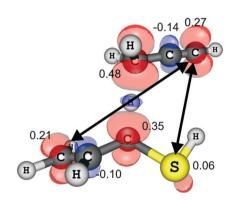


Fig. 7 Spin density plot and Mulliken atomic spin densities illustrating the resonance stabilization in the transition state for the hydrogen abstraction reaction by a propargyl radical from 2-propen-1-thiol (reaction (53)) (B3LYP/6-311G(2d,d,p), 0.006 isosurface).

reactions involving allylic and propargyl radicals. Five of the reactions studied in this group have transition state stabilization corrections ranging up to 15 kJ mol<sup>-1</sup> and higher. It is seen that the GA model again succeeds in accurately reproducing the rate coefficients for these reactions; the rate coefficients are predicted within an average factor of 2.5, with a maximum of 5. The last group pertains to hydrogen abstractions from methanethiol (reactions (92)-(102)). Once more the GA model succeeds in reproducing the calculated rate coefficients for all reactions in this group on average within a factor of 2.8.

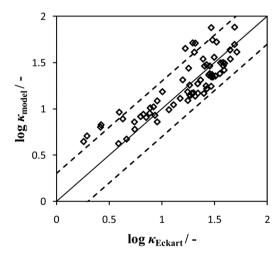


Fig. 8 Parity plot between Eckart tunneling coefficients at 300 K for the reactions presented in Tables 1-3 and those estimated using eqn (9). The two dashed lines indicate deviations by a factor of 2.

The use of the group additivity method is illustrated for two reactions, i.e. the abstraction of a hydrogen atom from methyl ethyl sulfide by ethyl (reaction (77)) and the hydrogen abstraction reaction from methanethiol by prop-2-en-1-thiol-1-yl (reaction (97)). The Arrhenius parameters at 300 K for the reference reaction, i.e. hydrogen abstraction from methane by methyl, can be found in Table 4 and amount to 5.267 and 69.7 kJ mol<sup>-1</sup>, for, respectively, log  $\tilde{A}$  and  $E_a$ . The primary

**Table 8** Comparison between *ab initio* and GA kinetic parameters at 300 K for a set of 30 reactions. ( $\Delta \log A = \log A_{\rm GA} - \log A_{\rm AI}$  in  $\log({\rm m}^3 \ {\rm mol}^{-1} \ {\rm s}^{-1})$ ,  $\Delta E_{\rm a} = E_{\rm a,GA} - E_{\rm a,AI}$  in kJ mol<sup>-1</sup>)

		Forward				Reverse			
		$\kappa/\kappa_{ m AI}$	$\Delta \log A$	$\Delta E_{ m a}$	$k_{\rm GA}/k_{\rm AI}$	$\Delta \log A$	$\Delta E_{ m a}$	$k_{\rm GA}/k_{\rm AI}$	
(74)	SH + CH₃ ← CH₄ + SH	1.29	0.461	2.6	1.4	-0.350	0.8	0.4	
(75)	$\sim$ SH + CH <sub>3</sub> $\rightleftharpoons$ CH <sub>4</sub> + $\sim$ SH	1.39	-0.019	2.4	0.5	0.353	-9.5 (2.4)	151.7 (1.4	
(76)	SH + CH <sub>3</sub>	1.24	-0.064	1.6	0.6	0.143	5.2	0.2	
(40)	∕sн + - → - + ∴sн	0.60	-0.008	0.1	0.6	-0.008	0.1	0.6	
(77)	^s' + - <del>- </del> − + ∴s'	0.70	0.106	3.1	0.3	0.163	-2.2	2.7	
78)	∕SH + - → + /SH	0.93	-0.016	2.8	0.3	-0.016	2.8	0.3	
79)		0.83	0.251	0.7	1.2	0.251	0.7	1.2	
80)	<b>&gt;</b> \$'+ - → + <b>&gt;</b> '\$'	0.89	0.283	0.0	1.8	0.182	-1.6	2.8	
(81)	_S_S_ + CH3	0.85	0.066	1.2	0.6	-0.002	-2.0	2.0	
82)	``\$`\$\ + <b>-</b> ` <del>- `</del> − + `\$`\$`	0.78	0.154	2.3	0.5	0.086	-0.9	1.4	
83)	\signi \signi \rightarrow \ri	0.90	0.019	2.2	0.4	-0.048	-1.0	1.3	
84)	\s\s\ + \\ <del>\\</del> <del>\\</del>	0.96	0.350	3.6	0.6	0.283	0.3	1.7	
85)	SH + NH → SH + NH	0.37	-0.035	-5.7	3.6	-0.035	-5.7	3.6	
36)	//SH+ =- → //SH+ =-	0.53	-0.042	-3.5	2.1	-0.042	-3.5	2.1	
37)	∕sH + =-' ←- /sH + =-	0.86	0.045	3.5	0.2	0.045	3.5	0.3	
38)	\_\SH + \!\` \ \\_\SH + \!\\	0.54	-0.098	-1.4	0.8	-0.098	-1.4	0.8	
39)		0.71	0.246	-0.2	1.5	0.246	-0.2	1.4	
90)	SH +	0.67	0.031	-2.4	2.1	0.031	-2.4	2.0	
91)	∕SH + ∕ · ← /SH + ∕	1.14	0.087	5.0	0.2	0.087	5.0	0.2	
92)	-SH + = ÷ -SH + =	0.84	0.129	1.1	0.8	0.129	1.1	0.8	
93)	-SH + ∕ ← -SH + ∕	0.67	0.119	2.2	0.4	0.119	2.2	0.4	
94)	-SH + ∕SH -SH + ∕SH	0.89	0.231	5.8	0.2	0.231	5.8	0.2	
95)	-SH + // ⇒ -SH + //	2.05	0.078	1.9	1.2	0.078	1.9	1.2	
96)	-SH + / SH + / SH + /	0.97	0.179	5.5	0.2	0.179	5.5	0.2	
97)	-SH + ✓ SH -SH + ✓ SH	0.57	-0.189	-3.0	1.3	-0.189	-3.0	1.3	
98)	-sH +	0.98	0.250	0.1	1.8	0.250	0.0	1.8	
99)	-s+ +	0.79	-0.187	-3.8	2.6	-0.187	-3.8	2.5	
00)	-SH + € -SH + €	0.81	-0.014	-0.5	1.0	-0.014	-0.5	1.0	
101)	-SH +SSH +S	1.79	0.077	2.5	0.8	0.077	2.5	0.8	
102)	-SH +	0.64	0.078	-1.6	1.6	0.078	-1.6	1.6	
	$\begin{array}{c} \text{MAD log } A \\ \text{MAD } E_{\rm a} \\ \langle \rho \rangle \end{array}$							0.132 2.5 2.4	

groups for reaction (77) are  $C_1$ –(C)(H)<sub>2</sub> and  $C_2$ –(S)(C)(H). Their contributions to the activation energy amount to, respectively, +4.7 and -28.5 kJ mol<sup>-1</sup> while their contributions to log  $\tilde{A}$  are, respectively, -0.866 and -0.110. The number of single events for this reaction amounts to four. This number originates from the two equivalent sides of the ethyl radical and from chirality in the transition state. The transition state of this reaction is stabilized by the cross-interaction of one hyperconjugating methyl group on the  $C_1$  group with one sulfur atom and one methyl group on the  $C_2$  group. The activation energy and pre-exponential factor are hence calculated as:

$$E_{a}(300 \text{ K}) = E_{a,ref}(300 \text{ K}) + \Delta GAV_{E_{a}}^{o}(C_{1}-(C)(H)_{2})$$

$$+ \Delta GAV_{E_{a}}^{o}(C_{2}-(S)(C)(H))$$

$$+ \sigma_{\beta C-H} - \sigma_{\beta C-H} + p_{\alpha S} - \sigma_{\beta C-H}$$

$$= 69.7 + 4.7 - 28.5 - 0.3 - 2.0$$

$$= 43.6 \text{ kJ mol}^{-1}$$

$$\begin{split} \log \mathit{A}(300~\mathrm{K}) &= \log \tilde{\mathit{A}}_{\mathrm{ref}}\left(300~\mathrm{K}\right) + \Delta \mathrm{GAV}_{\log \tilde{\mathcal{A}}}^{\circ}(\mathrm{C}_{1} - (\mathrm{C})(\mathrm{H})_{2}) \\ &+ \Delta \mathrm{GAV}_{\log \tilde{\mathcal{A}}}^{\circ}(\mathrm{C}_{2} - (\mathrm{S})(\mathrm{C})(\mathrm{H})) \\ &+ \sigma_{\beta \mathrm{C-H}} - \sigma_{\beta \mathrm{C-H}} + p_{\alpha \mathrm{S}} - \sigma_{\beta \mathrm{C-H}} + \log(4) \\ &= 5.267 - 0.866 - 0.110 - 0.049 + 0.005 \\ &+ 0.602 = 4.849 \end{split}$$

In order to obtain reliable tunneling correction for this reaction, the exothermic reaction direction has to be identified. Using the  $\Delta GAV^{o}s$  presented in Table 4 and the corrections in Table 7 the barrier for the reverse reaction is calculated as:

$$\begin{split} E_{a}(300 \text{ K}) &= E_{a,ref}(300 \text{ K}) + \Delta GAV_{E_{a}}^{o}(C_{1}-(S)(C)(H)) \\ &+ \Delta GAV_{E_{a}}^{o}(C_{2}-(C)(H)_{2}) \\ &+ \sigma_{\beta C-H} - \sigma_{\beta C-H} + p_{\alpha S} - \sigma_{\beta C-H} \\ &= 69.7 + 18.1 + 5.4 - 0.3 - 2.0 \\ &= 90.9 \text{ kJ mol}^{-1} \end{split}$$

As this barrier is higher than the one obtained for the forward reaction, it is concluded that hydrogen abstraction from ethanethiol by ethyl is exothermic. Substitution of  $E_{\rm a,exo} = 43.6 \text{ kJ mol}^{-1}$  in eqn (9) yields a transmission coefficient of 17.7 at 300 K, which corresponds within a factor of 2 to the calculated transmission coefficients of 25.1. The calculated  $E_{\rm a}$  and  $\log A$  amount to, respectively, 40.5 kJ mol<sup>-1</sup> and 4.743. The GA model hence succeeds in estimating the rate coefficient for this reaction within a factor of 4.

The primary groups for reaction (97) are  $C_1$ –(S)( $C_d$ )(H) and  $C_2$ –(S)(H)<sub>2</sub>. Their contributions to the activation energy amount to, respectively, +62.4 and -20.9 kJ mol<sup>-1</sup> while their contributions to log  $\tilde{A}$  are, respectively, +0.066 and -0.564. The transition state is stabilized by the cross-interaction of one  $\alpha$ -S atom and one C=C ligand on the  $C_1$  group with one  $\alpha$ -S atom on the  $C_2$  group. The number of single events for this reaction amounts to six corresponding to the three equivalents of hydrogen atoms in methanethiol and

chirality in the transition state. The activation energy and pre-exponential factor are hence calculated as:

$$\begin{split} E_a(300 \text{ K}) &= E_{a,ref}(300 \text{ K}) + \Delta GAV_{E_a}^o(C_1 - (S)(C_d)(H)) \\ &+ \Delta GAV_{E_a}^o(C_2 - (S)(H)_2) \\ &+ p_{\alpha S} - \pi_{C=C/\equiv} + p_{\alpha S} - p_{\alpha S} \\ &= 69.7 + 62.4 - 20.9 - 8.6 - 7.1 \\ &= 95.5 \text{ kJ mol}^{-1} \end{split}$$

$$\begin{split} \log \textit{A}(300 \text{ K}) &= \log \tilde{\textit{A}}_{ref}(300 \text{ K}) + \Delta GAV_{\log \tilde{\textit{A}}}^{o}(C_{1} - (S)(C_{d})(H)) \\ &+ \Delta GAV_{\log \tilde{\textit{A}}}^{o}(C_{2} - (S)(H)_{2}) \\ &+ p_{\alpha S} - \pi_{C = -C/\equiv} + p_{\alpha S} - p_{\alpha S} + \log(6) \\ &= 5.267 + 0.066 - 0.564 - 0.206 - 0.366 \\ &+ 0.778 = 4.975 \end{split}$$

The activation energy for the reverse reaction amounts to:

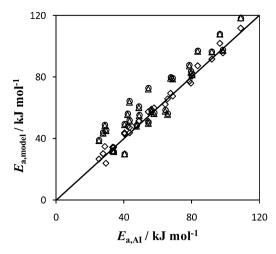
$$\begin{split} E_{a}(300 \text{ K}) &= E_{a,ref}(300 \text{ K}) + \Delta GAV_{E_{a}}^{o}(C_{1}-(S)(H)_{2}) \\ &+ \Delta GAV_{E_{a}}^{o}(C_{2}-(S)(C_{d})(H)) \\ &+ p_{\alpha S}-\pi_{C}=_{C/\equiv} + p_{\alpha S}-p_{\alpha S} \\ &= 69.7 + 20.1 - 34.8 - 8.6 - 7.1 \\ &= 39.4 \text{ kJ mol}^{-1} \end{split}$$

The reverse reaction is hence the exothermic reaction. Substitution of  $E_{\rm a,exo} = 39.4$  kJ in eqn (9) yields a transmission coefficient of 13.7 at 300 K. The calculated  $E_{\rm a}$  and  $\log A$  amount to, respectively, 98.5 kJ mol<sup>-1</sup> and 5.165. The GA model succeeds in predicting the rate coefficient for this reaction within a factor of 1.3.

In Fig. 9 the accuracy of the GA model is compared to other models such as the one proposed by Blowers and Masel (eqn (10)) and the intersecting parabolas model. The IP model departs from the following relationship between the activation energy and reaction enthalpy:<sup>16</sup>

$$b = a(E_{\rm a} - \Delta_{\rm r} H^{\rm o})^{1/2} - E_{\rm a}^{1/2}$$
 (15)

with a and b two fitting parameters which relate to the force constants of the broken and formed hydrogen bonds and the hydrogen atom displacement during abstraction. The parity diagram shows the estimated activation energy as a function of the ab initio calculated activation energy for the 30 reactions presented in Table 6. It can be seen that the GA model outperforms the other models. As discussed above, the MAD between calculated and GA estimated activation energies amounts to approximately 3 kJ mol<sup>-1</sup>. The MADs obtained with the Blowers and Masel model and the intersecting parabolas model amount to 8-9 kJ mol<sup>-1</sup>. Large deviations are particularly obtained for reactions having resonance stabilized transition states. For example, both BEP type models overestimate the barriers for reaction (83) by  $16 \text{ kJ mol}^{-1}$ . Besides the less accurate estimates for the activation energy, these BEP-type models do not give access to pre-exponential factors.



**Fig. 9** Parity plot for the activation energies at 300 K calculated from CBS-QB3 rate coefficients and those obtained using the GA method presented in this work ( $\Diamond$ ), the Blowers and Masel model with  $w_{\rm f} + w_{\rm b} = 800 \text{ kJ mol}^{-1}$  and  $V_{\rm p} = 1114 \text{ kJ mol}^{-1}$  ( $\triangle$ ) and the intersecting parabolas model with a = 1 and b = 16.3 ( $\bigcirc$ ).

## 4 Conclusions

In this work a group additivity model is presented that allows us to estimate the Arrhenius parameters and rate coefficients for hydrogen abstraction reactions from carbon atoms in sulfides and thiocarbonyl compounds in the temperature range 300–1500 K. This work is an extension of previous work on modeling of the Arrhenius parameters for hydrogen abstractions involving hydrocarbons.<sup>26</sup>

In order to derive and validate group additivity values, high-pressure limit rate coefficients were calculated using the CBS-QB3 method for more than 100 reactions. The rate coefficients were corrected for 1-D hindered rotation about the transition state bond. Tunneling contributions are modeled explicitly using an equation that correlates the tunneling contributions to the temperature and activation energy for the exothermic reaction.

From a training set containing 24 reactions, 46 ΔGAV°s were derived that can be used to model hydrogen abstraction reactions involving carbon atoms having a neighboring S or CS ligand. In general, the influence of secondary effects and NNIs on the Arrhenius parameters is limited. However, at low temperatures deviations of a few kJ mol<sup>-1</sup> of the activation energy can lead to deviations of the rate coefficients up to one order of magnitude. In order to enhance the applicability of the presented GA method, one secondary contribution was introduced to account for hydrogen abstractions involving methyl disulfides. Resonance stabilization in the transition states was studied for a set of 32 reactions. As resonance stabilization can decrease the activation energy to 30 kJ mol<sup>-1</sup>, 8 additional correction terms were introduced, which are able to describe this effect. The values for the 8 correction terms were obtained from a least squares regression. The introduction of corrections terms for transition state stabilization lowered the mean absolute deviation between ab initio and group additively estimated activation energies from 15.3 to 0.9 kJ mol<sup>-1</sup>, hence significantly improving the accuracy of the GA model.

The developed group additivity scheme was validated using a test set containing an additional 30 reactions. The group additivity scheme succeeds in reproducing the rate coefficients on average within a factor of 2.4 at 300 K. The mean absolute deviations of the Arrhenius parameters amount to, respectively,  $2.5 \, \text{kJ} \, \text{mol}^{-1}$  for  $E_{\rm a}$  and  $0.132 \, \text{for log} \, A$ . The agreement between calculated and GA estimated data improves with increasing temperature. At 1000 K the rate coefficients are reproduced within an average factor of deviation of 1.4. It is hence concluded that the group additivity schemes, developed for elementary reactions between hydrocarbons, extrapolate successfully to compounds containing hetero-elements.

# Acknowledgements

The authors acknowledge financial support from the Fund for Scientific Research Flanders (FWO), the 'Long Term Structural Methusalem Funding by the Flemish Government' and the Stevin Supercomputer Infrastructure at Ghent University, funded by Ghent University, the Hercules Foundation and the Flemish Government – Department EWI.

## References

- I. Barnes, J. Hjorth and N. Mihalopoulos, *Chem. Rev.*, 2006, 106, 940–975.
- S. Sorensen, H. FalbeHansen, M. Mangoni, J. Hjorth and N. R. Jensen, *J. Atmos. Chem.*, 1996, **24**, 299–315.
- 3 J. Kice, in *Free Radicals*, ed. J. K. Kochi, Wiley, New York, 1973, vol. II, pp. 711–740.
- 4 L. G. S. Shum and S. W. Benson, *Int. J. Chem. Kinet.*, 1985, **17**, 749–761.
- 5 G. Martin and N. Barroeta, J. Chem. Soc., Perkin Trans. 2, 1976, 1421–1424.
- 6 G. Martin and N. Barroeta, Int. J. Chem. Kinet., 1980, 12, 699–716.
- 7 G. Martin, A. Drayer, M. Ropero and M. E. Alonso, *Int. J. Chem. Kinet.*, 1982, 14, 131–141.
- 8 S. Patai and Z. Rappoport, The Chemistry of sulphur-containing functional groups, Wiley, Chichester [England], New York, 1993.
- 9 X. Zheng, E. M. Fisher, F. C. Gouldin, L. Zhu and J. W. Bozzelli, Proc. Combust. Inst., 2009, 32, 469–476.
- 10 A. G. Vandeputte, M. F. Reyniers and G. B. Marin, J. Phys. Chem. A, 2010, 114, 10531–10549.
- 11 E. H. Braye, A. H. Sehon and B. D. B. Darwent, *J. Am. Chem. Soc.*, 1955, 77, 5282–5285.
- K. M. Van Geem, M. F. Reyniers, G. B. Marin, J. Song, W. H. Green and D. M. Matheu, *AIChE J.*, 2006, **52**, 718–730.
- 13 M. Bajus, *Sulfur Rep.*, 1989, **9**, 25–71.
- 14 M. G. Evans and J. C. Polanyi, *Trans. Faraday Soc.*, 1936, 32, 1333–1360.
- 15 J. C. Polanyi and W. H. Wong, J. Chem. Phys., 1969, 51, 1439–1450.
- 16 E. T. Denisov, Usp. Khim., 1997, 66, 953-971.
- 17 P. Blowers and R. Masel, AIChE J., 2000, 46, 2041–2052.
- 18 A. A. Zavitsas, J. Am. Chem. Soc., 1998, 120, 6578-6586.
- 19 X. L. Ma and H. H. Schobert, *Ind. Eng. Chem. Res.*, 2003, 42, 1151–1161.
- 20 P. F. Su, L. C. Song, W. Wu, P. C. Hiberty and S. Shark, J. Am. Chem. Soc., 2004, 126, 13539–13549.
- 21 S. W. Benson, Thermochemical kinetics: methods for the estimation of thermochemical data and rate parameters, Wiley, New York, 1968
- 22 P. A. Willems and G. F. Froment, *Ind. Eng. Chem. Res.*, 1988, 27, 1959–1966.
- 23 P. A. Willems and G. F. Froment, *Ind. Eng. Chem. Res.*, 1988, 27, 1966–1971.
- 24 M. Saeys, M. F. Reyniers, G. B. Marin, V. Van Speybroeck and M. Waroquier, *AIChE J.*, 2004, **50**, 426–444.

- 25 M. Saeys, M. F. Reyniers, V. Van Speybroeck, M. Waroquier and G. B. Marin, ChemPhysChem, 2006, 7, 188-199.
- 26 M. K. Sabbe, A. G. Vandeputte, M. F. Reyniers, M. Waroquier and G. B. Marin, Phys. Chem. Chem. Phys., 2010, 12, 1278-1298.
- R. Sumathi, H. H. Carstensen and W. H. Green, J. Phys. Chem. A, 2001, 105, 6910-6925.
- 28 R. Sumathi, H. H. Carstensen and W. H. Green, J. Phys. Chem. A, 2001, 105, 8969-8984.
- 29 T. N. Truong, W. T. Duncan and M. Tirtowidjojo, Phys. Chem. Chem. Phys., 1999, 1, 1061-1065,
- 30 N. Kungwan and T. N. Truong, J. Phys. Chem. A, 2005, 109, 7742-7750.
- 31 L. K. Huynh, S. Panasewicz, A. Ratkiewicz and T. N. Truong, J. Phys. Chem. A, 2007, 111, 2156-2165.
- 32 A. Ratkiewicz and T. N. Truong, Int. J. Chem. Kinet., 2010, 42, 414-429
- 33 A. Ratkiewicz, J. Bieniewska and T. N. Truong, Int. J. Chem. Kinet., 2011, 43, 78-98.
- 34 M. K. Sabbe, M. F. Reyniers, M. Waroquier and G. B. Marin, ChemPhysChem, 2010, 11, 195-210.
- 35 A. J. Adamczyk, M. F. Reyniers, G. B. Marin and L. J. Broadbelt, J. Phys. Chem. A, 2009, 113, 10933–10946.
- 36 A. J. Adamczyk, M. F. Reyniers, G. B. Marin and L. J. Broadbelt, Phys. Chem. Chem. Phys., 2010, 12, 12676-12696.
- 37 A. J. Adamczyk, M. F. Reyniers, G. B. Marin and L. J. Broadbelt, Theor. Chem. Acc., 2011, 128, 91-113.
- 38 H. H. Carstensen and A. M. Dean, Proc. Combust. Inst., 2005, 30, 995-1003
- 39 H. H. Carstensen, A. M. Dean and O. Deutschmann, Proc. Combust. Inst., 2007, 31, 149-157.
- 40 A. G. Vandeputte, M. K. Sabbe, M. F. Reyniers, V. Van Speybroeck, M. Waroquier and G. B. Marin, J. Phys. Chem. A, 2007, **111**, 11771–11786.
- 41 M. L. Coote, J. Phys. Chem. A, 2004, 108, 3865–3872.
- 42 J. J. Zheng, Y. Zhao and D. G. Truhlar, J. Phys. Chem. A, 2007, 111, 4632-4642
- 43 J. J. Zheng, Y. Zhao and D. G. Truhlar, J. Chem. Theory Comput., 2007, 3, 569–582.
- 44 W. U. Eckart, Phys. Rev., 1930, 35.

- 45 J. A. Montgomery, M. J. Frisch, J. W. Ochterski and G. A. Petersson, J. Chem. Phys., 1999, 110, 2822-2827.
- 46 M. J. Frisch, G. W. Trucks, H. B. Schlegel, G. E. Scuseria, M. A. Robb, J. R. Cheeseman, J. A. Montgomery, Jr., T. Vreven, K. N. Kudin, J. C. Burant, J. M. Millam, S. S. Iyengar, J. Tomasi, V. Barone, B. Mennucci, M. Cossi, G. Scalmani, N. Rega, G. A. Petersson, H. Nakatsuji, M. Hada, M. Ehara, K. Toyota, R. Fukuda, J. Hasegawa, M. Ishida, T. Nakajima, Y. Honda, O. Kitao, H. Nakai, M. Klene, X. Li, J. E. Knox, H. P. Hratchian, J. B. Cross, V. Bakken, C. Adamo, J. Jaramillo, R. Gomperts, R. E. Stratmann, O. Yazyev, A. J. Austin, R. Cammi, C. Pomelli, J. W. Ochterski, P. Y. Ayala, K. Morokuma, G. A. Voth, P. Salvador, J. J. Dannenberg, V. G. Zakrzewski, S. Dapprich, A. D. Daniels, M. C. Strain, O. Farkas, D. K. Malick, A. D. Rabuck, K. Raghavachari, J. B. Foresman, J. V. Ortiz, Q. Cui, A. G. Baboul, S. Clifford, J. Cioslowski, B. B. Stefanov, G. Liu, A. Liashenko, P. Piskorz, I. Komaromi, R. L. Martin, D. J. Fox, T. Keith, M. A. Al-Laham, C. Y. Peng, A. Nanayakkara, M. Challacombe, P. M. W. Gill, B. Johnson, W. Chen, M. W. Wong, C. Gonzalez and J. A. Pople, Gaussian 03, Revision C.02, Wallingford, CT, 2004.
- 47 V. Van Speybroeck, P. Vansteenkiste, D. Van Neck and M. Waroquier, Chem. Phys. Lett., 2005, 402, 479-484.
- 48 J. Pfaendtner, X. Yu and L. J. Broadbelt, Theor. Chem. Acc., 2007, 118, 881-898.
- 49 M. K. Sabbe, M. F. Reyniers, V. Van Speybroeck, M. Waroquier and G. B. Marin, ChemPhysChem, 2008, 9, 124-140.
- 50 A. Fernandez-Ramos, B. A. Ellingson, R. Meana-Paneda, J. M. C. Marques and D. G. Truhlar, Theor. Chem. Acc., 2007, 118, 813-826.
- 51 S. R. D. NIST Chemistry webbook, June 2005. http://webbook. nist.gov/, 2005.
- 52 G. Ercolani, C. Piguet, M. Borkovec and J. Hamacek, J. Phys. Chem. B, 2007, 111, 12195-12203.
- 53 N. L. Arthur and M. S. Lee, Aust. J. Chem., 1976, 29, 1483-1492.
- 54 M. M. Ekwenchi, I. Safarik and O. P. Strausz, Can. J. Chem., 1981, **59**, 3226–3231.
- 55 A. G. Vandeputte, M. K. Sabbe, M. F. Reyniers and G. B. Marin, Chem.-Eur. J., 2011, 17, 7656-7673.